

Conrad Hellerich



John Eidsness assistant coach



Dennis Moller assistant coach



Jim Woods



John Gregory head coach



Don Hendricks assistant coach



Dave Martin sports information director

sdsu football '72

For your information . . .

We hope the information contained in this factbook will provide you with the material you need to be informed about the 1972 Jackrabbit football squad. Additional information is available from the sports information office.

Press Box Tickets—are required for everyone entering the press box.

These tickets are issued only to members of the working media.

Requests for tickets should be made as far in advance as possible to the sports information director.

Radio hookups — should be requested from the sports information director's office and then ordered from the Brookings Telephone

Company.

Ticket information—may be obtained from Athletic Ticket Office, Gymnasium, SDSU, Brookings, S. D. 57006. Phone 605-688-5422. Season tickets are \$18. General admission tickets are \$2.50 for adults, \$1.50 for high school students and 50c for grade school students when accompanied by an adult. Reserved seats are \$3. Hobo Day tickets cost \$4 with all seats reserved.

Dave Martin

Phones:

Area Code 605


SID Office: 688-6161 SID Home: 692-9273 Press Box: 688-4623 Dave Martin

Sports Information Director South Dakota State University

MAJOR SDSU NEWS OUTLETS

Newspapers and Wire Services:		
Mare Johnson	The Collegian	SDS
Dennis Warrick	Daily Register	Brookin
John Egan	Argus-Leader	Sioux Falls
Brent Kallestad		
Bud Jones	United Press International	Pierre
Ron Lenz	Public Opinion	Watertown
Don Lindner	Journal	Rapid City
Larry Desautels	American News	Aberdeen
Bernie Barnes	Daily Republic	Mitchell
Hod Nielsen	Press and Dakotan	Yankton
Mark Fode	Daily Plainsman	Huron

tauto and Television;		
Gene Platek	KBRK Radio	Brookings
	KESD Radio and TV	
Ken Hirsch	KSOO Television	Sioux Falls
Danny Olson	KSOO Radio	Sioux Falls
Jim Burt	KELO Radio and TV	Sioux Falls
Norm Hilson	WNAX Radio	Yankton
Sports Director	KORN Television	Mitchell




















INDEX

Alphabetical roster	10-11
Athletic Department staff	Inside Back Cover
Cross Country outlook	36
Former SDSU players in the pro ranks	23
Information sketch on SDSU	30
Lettermen profile sketches	5-8
North Central Conference	
All-sports champion for 1971	23
League members	21
1971 final standings	21
1971 all-conference team	21
Individual and team records	21-22
Box score on NCC grid titles	23
NCC football champions	22
NCC composite schedule	12
Numerical roster	
Pictures of returning players	
Preview of 1972 season	
Quick facts on SDSU	
Radio coverage	12
Review of last season	31-33
Records	
Against 1972 opponents	14-15
All-time individual and team records	24-26
All-time records with all opponents	16
Career records of SDSU coaches	13
Highest SDSU and opponent scores	26
Hobo Day results	28
Most combined points	26
Seasons won-lost results	27-28
Thousand yard club	13
Schedules for 1973 through 1976	13
SDSU coaching staff	
SDSU officials	29
Statistics from last season	34-35
Ticket information	Inside Front Cover

Jackrabbit gridiron coaching staff

- John Gregory-

Coach Gregory is in his first season as head coach at SDSU and says his primary objective is to "get the SDSU football program back where it was ten years ago-at the top of the league." He says SDSU should battle the rest of the NCC all season . . . a 1962 graduate of the University of Northern Iowa, John joined the Jackrabbit staff in March of 1970 . . . prior to coming to SDSU he was athletic director at Iowa Central Community College, Fort Dodge, and the community colleges of Eagle Grove and Webster City . . . was also an assistant grid coach at ICC, which won the Wool Bowl Junior College game in 1969 . . . was a three-year letterman in football at UNI, playing on two Panther championship teams . . . received master's degree from Mankato State College . . . he and his wife have two children.



head coach

"I realize this is a big challenge. The NCC is a quality league filled with many fine players and coaches . . . but my prime objective is to get SDSU back at the top of the league. And I believe we can do that."



Dennis Moller, defensive coordinator

A former Jackrabbit athlete, Denny is in his fifth year of coaching at SDSU... has been serving as defensive secondary coach... returned to his alma mater from Sioux Falls Lincoln where he coached and taught for three years... after earning bachelor's degree at SDSU in 1963, he earned master's degree at the University of Montana in 1964... he taught one year at Sioux Falls Washington High School before moving over to Lincoln High... at SDSU he lettered three years in football and was a member of the NCC title teams of 1961 and 1962... he and his wife Joan have three daughters.



Don Hendricks, receiver coach

Joined the SDSU staff in the middle of March...a 1963 gradu of the University of Northern Iowa ... received his M.S. degree from Drake University in 1971 ... will be in his first season as Jackrabbit coach ... had been high school coach in Iowa before coming here ... he and his wife have one son.



John Eidsness, freshman and quarterback coach

John has been on the SDSU staff since July 1971 as assistant basketball and football coach . . . a former star athlete at SDSU, he received his bachelor's degree in 1970 and his master's in 1971 . . . helped the Jacks to three straight NCC cage titles and lettered two years in football and three in baseball . . . a graduate of Canton High School . . . is married and the father of one son.



Connie Hellerich, defensive line and linebacker coach

Connie joined the football staff in 1971 after serving as a grad assistant during the 1970 season . . . served as assistant football coach last year at Wartburg College in Waverly, Iowa . . . received his bachelor's degree from Wartburg in 1970 and his master's from SDSU in 1971 . . . was second team NAIA all-American at Wartburg . . . he is married.



Jim Woods, offensive line coach

Jim is in his first season as an SDSU coach . . . was a graduate assistant in 1970-71 . . . was night manager of the student union in 1971-72 . . . received B.A. from Hastings (Neb.) College in 1965 and master's from SDSU in 1972 . . . served in the Air Force from 1966 to 1970 . . . earned four letters in both football and track while in college.

Chuck Kavanagh, graduate assistant and defensive secondary coach
Murray McMurray, graduate assistant and linebacker coach
Mike Kolling, senior assistant and cornerback coach
Dean Krogman, senior assistant and defensive end coach
Fred Richardson, senior assistant and offensive quarterback coach
Rollie Vorrath, senior assistant and defensive linebacker and back coach

Returning Jackrabbit lettermen

J. D. Alexander LB, 6-1, 185

A 6-1, 185-pound sophomore linebacker . . . son of Mr. and Mrs. Richard Alexander of Pilger, Neb. . . . is majoring in economics . . . looked good in spring drills . . . saw considerable action as a freshman . . . will be battling for a starting position at a lineback-

er spot . . . high school coach at Wisner-Pilger

High was Jerry Gdwoski.

A 6-0, 195-pound junior middle guard ... son of Mr. and Mrs. Percy Cox of Cicero, Ill. . . . is an engineering major . . . is starting his third season on SDSU football squad . . . started as defensive middle guard last year . . . will be battling for the starting poDave Cox MG, 6-0, 195



Jim Decker

HB, 5-11, 183

sition again . . . high school coach in the Chicago Suburban League was Ken Geiger.



Lynn Boden ÓT, 6-4, 222

6-4, 222-pound sophomore tackle . . . son of Mr. and Mrs. Colmen Boden of Osceola, Neb. . . . is majoring in engineering ... nailed down starting position at right tackle in spring ball . . has the physical tools and attitude to become an outstanding

offensive lineman . . . should be a stalwart in up-front attack . . . high school coach G. Workman.

41

A 5-11, 183-pound junior halfback ... has come a long way since last season . . . second in rushing on last year's squad . . . a dedicated athlete who should be an outstanding back in the NCC before he is through ... son of Mr. and Mrs. Walter Decker of Cold

Springs, Minn. . . majoring in physical educa-tion . . . high school coach was Chuck

Schneider.

Mike Doty

HB, 5-11, 190

15



Charlie Clarksean DB, 6-3, 185

A 6-3, 185-pound junior defensive back . . son of Mr. and Mrs. Robert Clarksean of Alpha, Minn. . . . is majoring in park management . . . will call defensive secondary coverage this year . . . started as free safety as a sophomore ... has potential to be one of

the best in the NCC...a good hitter...does everything well . . . high school coach at Jackson was Wes Wistrom.

A 5-11, 190-pound junior halfback . . . son of Mr. and Mrs. Kenneth Doty of West Concord, Minn. . . studying pre - med courses . . . has improved his speed in the off-season . . . will be one of the top backs because of his versatility . . . is an outstand-

ing punter and kicker . . . team will depend on his punting to gain good field position . . . is a hard worker . . . high school coach was Roger Lipelt.



77



A 6-2, 270-pound senior defensive tackle ... son of Mr. and Mrs. Eldon Engle of Abilene, Kan. . . majoring in physical education ... has worked extremely hard in the off season and has built himself up to 270 pounds . . . has two years playing experi-

ence behind him . . . is a candidate for All-America honors this year according to his coaches . . . high school coach was Nevoy

Hettenbach.

Phil Engle DT, 6-2, 270

63

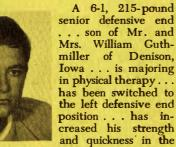
A 5-10, 210-pound senior center . . . son of Mr. and Mrs. Howard Hogrefe of Gregory . . . majoring in animal science . . . will be the senior leader in the offensive line . . . has been switched from guard to center. exceptional hustler and hard worker . . . is **Kent Hogrefe** C, 5-10, 210



looking forward to a good year . . . high school coach was Harvey Naasz.

64

Clay Guthmiller DE, 6-1, 215



offseason . . . is a potential all-conference choice . . . Clay is a leader through enthusiastic example . . . high school coach at Fort

Dodge was Bruce Weigman.

A 6-0, 170-pound junior flanker . . . son of Mr. and Mrs. Edward Houser of Clinton, Maryland . . . is enrolled in pre-law . . . probably one of the best all-around athletes on the team . . . is an outstanding pass receiver and has the speed and quickness to be a fine back . . .

has improved a great deal on his blocking . holds the school record for the longest I off return (97 yards) . . . high school co.

was John Zier.

80

Darrel Hahn TE, 6-4, 205



A 6-4, 205-pound senior tight end . . . son of Mr. and Mrs. Howard Hahn of Doland . . . is a physical education major . . . started half the season for the Jacks last year ... was injured during spring practice . . . with hard work could turn into a top tight

end . . . played three years on the basketball team . . . won 12 letters in high school in three sports . . . high school coach was Orin

A 6-0, 180-pound junior defensive back ... son of Mr. and Mrs. Charles Johnson of Madison . . . is majoring in math . . . a returning letterman who started some as a freshman and all of sophomore year . . . lost about 12 pounds over the winter and has

picked up speed . . . will be one of the best secondary men in the NCC this year . . . high school coach was former SDSÚ great Dean Koster.

Phil Houser Fl, 6-0, 170



Don Johnson DB, 6-0, 180



74

Ken Jones DT, 6-3, 235

A 6-3, 235-pound senior defensive tackle ... son of Mr. and Mrs. Emyr Jones of River Vale, N. J. . . . majoring in physical education . . . has worked hard in the offseason . . . is expected to have another good season on defense . . . was named junior col-

lege All-America while playing at Iowa Central JC . . . is married and the father of sixyear-old girl.

A 5-5, 140-pound senior split end . . . son of Mr. and Mrs. Walter Osterberg of Brookings . . . is majoring in sociology . . . is the smallest man on the squad but coaches find it hard to keep him out of the lineup . . . was the holder on field goal

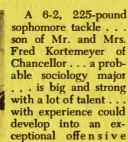
and extra point attempts last year . . . has quickness and good hands needed by a receiver . . . was also a member of '72 baseball squad . . . high school coach was Bill Gibbons.

Tom Osterberg SE, 5-5, 140



67

Ron Kortemeyer OT, 6-2, 225



lineman . . . is also a weightman on the Jackrabbit track team . . . played high school footall at Lennox under Pete VerGeldt.

A 6-3, 190-pound senior split end . . . son of Mr. and Mrs. Norbert Renner of St. James, Minn. . . . is majoring in civil engineering ... has a good hold on the starting split receiver spot . . . with more improvement on his individual routes could be one of **Rob Renner** SE, 6-3, 190



this year's leading receivers . . . is dedicated and works hard . . . high school coach was Joe Reese.

73

Gordy Lofquist MG, 6-2, 205



A 6-2, 205-pound junior defensive middle guard . . . son of Mr. and Mrs. Gordon Lofquist of Winona, Minn. . . . is majoring in wildlife management . . . had excellent spring practice . . . presently is the starter as noseman . . . has the ability to play any-

where in the defensive line . . . high school coach was Marv Gunderson.

52

A 5-9, 190-pound junior defensive end
... son of Mr. and
Mrs. Roland Roth of Madison, Minn. . . . undecided about major . . .switched back to defense after a shot at running back in spring practice makes up for size with good quickness . . .

should make a strong bid for a starting position . . . brother Tim played for Jackrabbits in 1967-69 . . . high school coach was Robert Monte.

Randy Roth DE, 5-9, 190



10



Brian Thoreson DB, 5-10, 177

A 5-10, 177 pound senior defensive back ... son of Mr. and Mrs. Harold Thoreson of Vienna ... is majoring in biology ... has been a starter in the secondary since his sophomore year ... one of the best one-on-one coverage men in the conference ... is a

good, sure crisp tackler . . . high school coach at Willow Lake was Russ Strande.

61

A 6-3, 215-pound junior offensive guard ... son of Mr. and Mrs. Case Wagner of Lennox ... is majoring in physical education ... is returning for second year as a starter ... will put his experience to good use at left guard ... is big, strong and intense blocker ...

Ermil Wagner OG, 6-3, 215



steady play will help solidfy the offensive line
. . . high school coach was former SDSU
grad Pete VerGeldt.

32



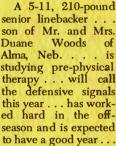
Les Tuma FB, 5-11, 190

A 5-11, 190-pound junior fullback . . . son of Mr. and Mrs. Leo Tuma of Mahaska, Kan. . . majoring in physical education . . . was the leading rusher on last year's team . . has worked hard and gained quickness and speed . . . is one of the hardest workers on the

team . . . will be one of top NCC backs . . . has good moves through the line and is hard to bring down high school coach was Charles Steele.

66

Lenny Woods LB, 5-11, 210





is a member of the SDSU weightlifters . . . brother Jim is an assistant coach with the Jackrabbits . . . high school coach was Dale Harsin.

60




Greg Turner LB, 5-11, 195

A 5-11, 195-pound junior linebacker . . . son of Mr. and Mrs. Norman Turner of Austin, Minn. . . . is majoring in economics . . . suffered a shoulder separation in spring ball . . had earned starting spot at right linebacker . . expected to see plenty of ac-

tion this year . . . high school coach was Pete Schmidt.



Other top grid returnees



Scott Seeley

Tim Sweeney

Randy Voeltz

Kirk Walters

rs Doug Wertish

Jacks looking for improved season

The 1972 football campaign at SDSU should see the Jackrabbits improve on last season's 3-7 overall record and sixth-place 2-4 finish in the NCC.

The big question mark for coach John Gregory is at quarterback, with both John Moller and Fred Richardson having graduated. The slot is up for grabs between sophomore Dave Kaufman, who piloted the junior varsity last year, and junior college transfer John Tovar

Gone from last year's team are 13 lettermen, including All-NCC linebacker Jim Heintz and honorable mention pick Mike Kolling who signed as a free agent with the Denver Broncos of the American Football Conference.

But 23 letterwinners are returning, and the offensive backfield should be set with Les Tuma, Mike Doty and Jim Decker all back for another year, and wide receivers Tom Osterberg and Rob Renner and slot back Phil Houser also returning.

The offensive line will be bolstered by returning starters Ermil Wagner at one guard and Kent Hogrefe at center. Sophomores Ron Kortemeyer, Lynn Boden and Dan Somsen plus junior college transfer Bob Kelly will be fighting for starting berths.

Defensive holdovers include linemen Clay Guthmiller, Ken Jones and Phil Engle, linebacker Lenny Woods and backs Brian Thoreson, Don Johnson and Charlie Clarksean

In the NCC, the University of North Dakota, North Dakota State, Mankato and Northern Iowa will all play roles as favorites with the rest of the league fighting for the remaining positions. According to Gregory, the Jackrabbits should be right up there with the top teams fighting for a first place finish.

SDSU varsity football roster

Nam	merical roster	Position	Weight	Height	Year	Hometown		habetical roste Blazey, Matt
3	Bill Mast		175	5-11	Fr	Tiffin, Ohio	68	Alexander, J. D.
4	Greg Olson	QB, DB	170	5-11	Fr	Northfield, Minn.	70	Bartling, Jay
5	Dave Kaufman	QB	170	6-2	So	Rock Valley, Iowa	71	Boden, Lynn
° 10	Brian Thoreson	DB	167	5-10	Sr	Willow Lake		Bockhahn, Don
11	John Tovar Don Johnson	QB	180	6-1	Jr	Waterloo, Iowa	22	Bonnell, Marty
°12	Don Johnson	DB	188	5-11	Jr	Madison	76	Buller, Gary
14	Tony Kelly Charlie Clarksean	SE	180	5-10	So	Belle Fourche	83	Bunch, Woody
°15	Mike Redmond		185 185	6-3 6-3	Jr So	Jackson, Minn.	17 81	Bunkowske, Duane Christensen, Ron
17	Duane Bunkowske		165	5-11	So	Brookings Banid City	15	Clarksean, Charlie
20	John McGinty		220	6-0	Jr	Rapid City Sacramento, Calif.	53	Cox, Dave
21	Jim Dorman.	LD-TD	160	5-10	Jr Tr	Castlewood	41	Decker, Jim
22	Marty Bonnell		181	6-0	Jr Jr	Farmington, Minn.	87	Decker, Tom
23	Steve Pier		181	6-0	So	Iroquois	21	Dorman, Jim
24	Tom McDonald		170	6-0	Fr	Manilla, Iowa	30	Doty, Mike
25	Bill Timmerman	DB	170	5-10	So	Watertown	77	Engle, Phil
26	Keith Frideres		175	5-10	Jr	Algona, Iowa		Englund, Brad
*30	Mike Doty	НВ	189	5-11	Jr	West Concord, Minn.	26	Frideres, Keith
31	Kevin Kennedy		192	6-0	So	Webster City, Iowa	79	Fowler, Jim
*32	Les Tuma		190	5-11	Jr	Mahaska, Kansas	84	Gissler, Bob
33 34	Don Larson Craig Whited	HB	188 215	6-2 6-2	So Fr	Madison Denison, Iowa	64 80	Guthmiller, Clay Hahn, Darrel
35	Mark Huelskamp	IR HR	185	6-0	Fr	Gaylord, Minn.	30	Ham, Lyle
36	Toe Meyer	I.B	200	6-0	Fr	Webster	46	Hardie, Larry
40	Joe Meyer Rich Mellon	DB	175	6-0	Jr	Fredonia, Kansas	56	Havlik, Randy
•41	Jim Decker	HB	183	5-11	Jr Ir	Cold Spring, Minn.	63	Hogrefe, Kent
42	Terry Long	OB	174	6-2	So	De Smet	44	Houser, Phil
•43	Rob Renner	FL	188	6-3	Sr	St. James, Minn.	35	Huelskamp, Mark
•44	Phil Houser		169	6-0	Jr	Clinton, Md.	12	Johnson, Don
45	Doug Wertish	DB	165	5-10	So	Renville, Minn.	74	Jones, Ken
46	Larry Hardie	SE	170	6-1	So	Seneca	1000	Junkman, Ron
47	Norm Mier	RB	185	6-0	Jr	Clarinda, Iowa	5	Kaufman, Dave
50	Ken Rauen		225	6-2	Jr	Austin, Minn.	59	Kelly, Bob
	Randy Voeltz		197	6-0	Sr	Walla Walla, Wash.	14	Kelly, Tony
*52	Randy Roth	DE	A	5-9	Jr	Madison, Minn.	31	Kennedy, Kevin
*53	Dave Cox		105	6-0 6-1	Jr So	Cicero, Ill. Colton	67	Kortemeyer, Ron
54 55	Randy Park	MG	185 215	6-1	So	Sioux Falls	65	Krull, Kip Larson, Don
00	Kirk Walters	- 01	210	0-1		DIOUX I UIID	-	Zaroon, zon
56	Randy Havlik	LB	181	5-10	Jr	Kimball	73	Lofquist, Gordy
57	Scott Seeley	C	205	6-2	So	Baltic	42	Long, Terry
58	Dean Scott			6-0	So	Hartford	3	Mast, Bill
59 •60	Bob Kelly		192	6-3 5-11	Jr	Byron, Minn.	24	McDonald, Tom
°61	Greg Turner Ermil Wagner	Lb	215	6-3	Jr Ir	Austin, Minn. Lennox	20 40	McGinty, John
62	George Romkema	OG	200	6-4	Fr	Corsica	72	Mellon, Rich Meyer, Arlyn
*63	Kent Hogrefe	C	210	5-10	Sr	Gregory	36	Meyer, Joe
•64	Clay Guthmiller	DE	210	6-1	Sr	Fort Dodge, Iowa	47	
65	Kip Krull	OG. LB	215	6-3	Fr	Pierre		Odegaard, Les
*66	Len Woods	LB	208	5-11	Sr	Alma, Neb.	4	01 0
° 67	Ron Kortemeyer		226	6-2	So	Lennox	82	Osterberg, Tom
68	J. D. Alexander		180	6-1	So	Pilger, Neb.	54	
69	Dan Somsen		210	5-11	So	Castlewood	23	Pier, Steve
70	Jay Bartling	MG	215	6-3	Jr	Herrick		Rasmussen, Bo
*71	Lynn Boden	OG	222	6-4	So	Osceola, Neb.	50	Rauen, Ken
72		ОТ	235	6-4	Jг	Clarinda, Iowa		Redman, Mike
*73	Gordy Lofquist		204	6-2	Jr	Winona, Minn.	43	Renner, Rob
•74	Jen Kones		236	6-3	Sr	Fort Dodge, Iowa	62	Romkema, George
	Todd Simonson		309	6-6	Fr	Bancroft, Neb.	52	Roth, Randy
75	Comp Dealles		210	6-0 6-2	So Sr	Brookings Hutchinson, Kansas	58 57	Scott, Dean
76			260		OI.	Tuttimoul, Kansas	3/	Seeley, Scott
76 *77	Phil Engle	DT	260 261					Simonson Todd
76 •77 78	Phil Engle Mark Young	DT	261	6-4	Fr	Norwalk, Conn.	75	
76 •77 78 79	Phil Engle Mark Young Jim Fowler	DT OT OT				Norwalk, Conn. Yankton	75	Simpson, Mike
76 •77 78	Phil Engle Mark Young Jim Fowler Darrell Hahn	DT OT OT TE	261 248	6-4 6-5	Fr So	Norwalk, Conn. Yankton Doland	75 69	Simpson, Mike Somsen, Dan
76 *77 78 79 *80	Phil Engle Mark Young Jim Fowler Darrell Hahn Ron Christensen	DT OT OT TE TE	261 248 203	6-4 6-5 6-4	Fr So Sr	Norwalk, Conn. Yankton	75	Simpson, Mike Somsen, Dan Stork, Warren
76 *77 78 79 *80 81 *82 83	Phil Engle Mark Young Jim Fowler Darrell Hahn Ron Christensen Tom Osterberg Woody Bunch	DT OT OT TE SE TE	261 248 203 225 140 210	6-4 6-5 6-4 6-5 5-5 6-2	Fr So Sr Fr Sr Jr	Norwalk, Conn. Yankton Doland Spencer, Iowa Brookings Pierre	75 69 86	Simpson, Mike Somsen, Dan
76 *77 78 79 *80 81 *82 83 84	Phil Engle Mark Young Jim Fowler Darrell Hahn Ron Christensen Tom Osterberg Woody Bunch Bob Gissler	DT OT OT TE SE TE OE	261 248 203 225 140 210 176	6-4 6-5 6-4 6-5 5-5 6-2 6-3	Fr So Sr Fr Sr Jr So	Norwalk, Conn. Yankton Doland Spencer, Iowa Brookings Pierre Stromburg, Neb.	75 69 86 85 25 10	Simpson, Mike Somsen, Dan Stork, Warren Sweeney, Tim Timmerman, Bill Thoreson, Brian
76 *77 78 79 *80 81 *82 83 84 85	Phil Engle Mark Young Jim Fowler Darrell Hahn Ron Christensen Tom Osterberg Woody Bunch Bob Gissler Tim Sweeney	DT OT OT TE SE TE OE TE	261 248 203 225 140 210 176 195	6-4 6-5 6-4 6-5 5-5 6-2 6-3 6-4	Fr So Sr Fr Sr Jr So So	Norwalk, Conn. Yankton Doland Spencer, Iowa Brookings Pierre Stromburg, Neb. Fort Dodge, Iowa	75 69 86 85 25 10	Simpson, Mike Somsen, Dan Stork, Warren Sweeney, Tim Timmerman, Bill Thoreson, Brian Tovar, John
76 *77 78 79 *80 81 *82 83 84 85 86	Phil Engle Mark Young Jim Fowler Darrell Hahn Ron Christensen Tom Osterberg Woody Bunch Bob Gissler Tim Sweeney Warren Stork	DT OT OT TE TE SE TE OE TE DE	261 248 203 225 140 210 176 195	6-4 6-5 6-4 6-5 5-5 6-2 6-3 6-4 6-2	Fr So Sr Fr Sr Jr So So So	Norwalk, Conn. Yankton Doland Spencer, Iowa Brookings Pierre Stromburg, Neb. Fort Dodge, Iowa Wisner, Neb.	75 69 86 85 25 10 11 32	Simpson, Mike Somsen, Dan Stork, Warren Sweeney, Tim Timmerman, Bill Thoreson, Brian Tovar, John Tuma, Les
76 *77 78 79 *80 81 *82 83 84 85	Phil Engle Mark Young Jim Fowler Darrell Hahn Ron Christensen Tom Osterberg Woody Bunch Bob Gissler Tim Sweeney Warren Stork Tom Decker	DT OT OT TE TE SE TE OE TE DE TE	261 248 203 225 140 210 176 195 190 200	6-4 6-5 6-4 6-5 5-5 6-2 6-3 6-4 6-2 6-4	Fr So Sr Fr Sr Jr So So So Fr	Norwalk, Conn. Yankton Doland Spencer, Iowa Brookings Pierre Stromburg, Neb. Fort Dodge, Iowa Wisner, Neb. Cold Spring, Minn.	75 69 86 85 25 10 11 32 60	Simpson, Mike Somsen, Dan Stork, Warren Sweeney, Tim Timmerman, Bill Thoreson, Brian Tovar, John Tuma, Les Turner, Greg
76 *77 78 79 *80 81 *82 83 84 85 86	Phil Engle Mark Young Jim Fowler Darrell Hahn Ron Christensen Tom Osterberg Woody Bunch Bob Gissler Tim Sweeney Warren Stork Tom Decker Matt Blazey	DT OT OT TE TE SE TE OE TE DE TE LB	261 248 203 225 140 210 176 195 190 200 195	6-4 6-5 6-4 6-5 5-5 6-2 6-3 6-4 6-2 6-4 6-1	Fr So Sr Fr Sr Jr So So Fr Fr	Norwalk, Conn. Yankton Doland Spencer, Iowa Brookings Pierre Stromburg, Neb. Fort Dodge, Iowa Wisner, Neb. Cold Spring, Minn. Brookings	75 69 86 85 25 10 11 32 60 51	Simpson, Mike Somsen, Dan Stork, Warren Sweeney, Tim Timmerman, Bill Thoreson, Brian Tovar, John Tuma, Les Turner, Greg Voeltz, Randy
76 *77 78 79 *80 81 *82 83 84 85 86	Phil Engle Mark Young Jim Fowler Darrell Hahn Ron Christensen Tom Osterberg Woody Bunch Bob Gissler Tim Sweeney Warren Stork Tom Decker Matt Blazey Don Bockhahn	DT OT OT TE TE SE TE	261 248 203 225 140 210 176 195 190 200 195 185	6-4 6-5 6-4 6-5 5-5 6-2 6-3 6-4 6-2 6-4 6-1 6-0	Fr So Sr Fr Sr Jr So So Fr Fr Fr	Norwalk, Conn. Yankton Doland Spencer, Iowa Brookings Pierre Stromburg, Neb. Fort Dodge, Iowa Wisner, Neb. Cold Spring, Minn. Brookings Grand Island, Neb.	75 69 86 85 25 10 11 32 60 51	Simpson, Mike Somsen, Dan Stork, Warren Sweeney, Tim Timmerman, Bill Thoreson, Brian Tovar, John Tuma, Les Turner, Greg Voeltz, Randy Walters, Kirk
76 *77 78 79 *80 81 *82 83 84 85 86	Phil Engle Mark Young Jim Fowler Darrell Hahn Ron Christensen Tom Osterberg Woody Bunch Bob Gissler Tim Sweeney Warren Stork Tom Decker Matt Blazey Don Bockhahn Brad Englund	DT OT OT TE TE SE TE DE TE LB HB QB	261 248 203 225 140 210 176 195 190 200 195 185 170	6-4 6-5 6-4 6-5 5-5 6-2 6-3 6-4 6-2 6-4 6-1 6-0 5-10	Fr So Sr Fr Sr Jr So So Fr Fr Fr Fr	Norwalk, Conn. Yankton Doland Spencer, Iowa Brookings Pierre Stromburg, Neb. Fort Dodge, Iowa Wisner, Neb. Cold Spring, Minn. Brookings Grand Island, Neb. Canby, Minn.	75 69 86 85 25 10 11 32 60 51 55	Simpson, Mike Somsen, Dan Stork, Warren Sweeney, Tim Timmerman, Bill Thoreson, Brian Tovar, John Tuma, Les Turner, Greg Voeltz, Randy Walters, Kirk Wagner, Ermil
76 *77 78 79 *80 81 *82 83 84 85 86	Phil Engle Mark Young Jim Fowler Darrell Hahn Ron Christensen Tom Osterberg Woody Bunch Bob Gissler Tim Sweeney Warren Stork Tom Decker Matt Blazey Don Bockhahn Brad Englund Lyle Ham	DT OT OT TE TE SE TE DE TE LB HB QB DB	261 248 203 225 140 210 176 195 190 200 195 185 170 185	6-4 6-5 6-4 6-5 5-5 6-2 6-3 6-4 6-2 6-4 6-1 6-0 5-10	Fr So Sr Fr Sr Jr So So Fr Fr Fr Fr	Norwalk, Conn. Yankton Doland Spencer, Iowa Brookings Pierre Stromburg, Neb. Fort Dodge, Iowa Wisner, Neb. Cold Spring, Minn. Brookings Grand Island, Neb. Canby, Minn. Caputo (R. C. Central)	75 69 86 85 25 10 11 32 60 51 55 61	Simpson, Mike Somsen, Dan Stork, Warren Sweeney, Tim Timmerman, Bill Thoreson, Brian Tovar, John Tuma, Les Turner, Greg Voeltz, Randy Walters, Kirk Wagner, Ermil Wertish, Doug
76 *77 78 79 *80 81 *82 83 84 85 86	Phil Engle Mark Young Jim Fowler Darrell Hahn Ron Christensen Tom Osterberg Woody Bunch Bob Gissler Tim Sweeney Warren Stork Tom Decker Matt Blazey Don Bockhahn Brad Englund Lyle Ham Ron Junkman	DT OT OT TE SE TE DE TE LB QB DB TE	261 248 203 225 140 210 176 195 190 200 195 185 170 185 200	6-4 6-5 6-4 6-5 5-5 6-2 6-3 6-4 6-2 6-4 6-1 6-0 5-10 6-1	Fr So Sr Fr Sr Jr So So Fr Fr Fr Fr Fr	Norwalk, Conn. Yankton Doland Spencer, Iowa Brookings Pierre Stromburg, Neb. Fort Dodge, Iowa Wisner, Neb. Cold Spring, Minn. Brookings Grand Island, Neb. Canby, Minn. Caputo (R. C. Central) Manson, Iowa	75 69 86 85 25 10 11 32 60 51 55 61	Simpson, Mike Somsen, Dan Stork, Warren Sweeney, Tim Timmerman, Bill Thoreson, Brian Tovar, John Tuma, Les Turner, Greg Voeltz, Randy Walters, Kirk Wagner, Ermil Wertish, Doug Whited, Craig
76 *77 78 79 *80 81 *82 83 84 85 86	Phil Engle Mark Young Jim Fowler Darrell Hahn Ron Christensen Tom Osterberg Woody Bunch Bob Gissler Tim Sweeney Warren Stork Tom Decker Matt Blazey Don Bockhahn Brad Englund Lyle Ham Ron Junkman Les Odegaard	DT OT OT TE TE SE TE DE TE LB HB QB DB TE COG	261 248 203 225 140 210 176 195 190 200 195 185 170 185 200 210	6-4 6-5 6-4 6-5 5-5 6-2 6-3 6-4 6-2 6-4 6-1 6-0 5-10 6-1 5-11	Fr So Sr Fr Sr Jr So So Fr Fr Fr Fr Fr	Norwalk, Conn. Yankton Doland Spencer, Iowa Brookings Pierre Stromburg, Neb. Fort Dodge, Iowa Wisner, Neb. Cold Spring, Minn. Brookings Grand Island, Neb. Canby, Minn. Caputo (R. C. Central) Manson, Iowa Brookings	75 69 86 85 25 10 11 32 60 51 55 61 45 34	Simpson, Mike Somsen, Dan Stork, Warren Sweeney, Tim Timmerman, Bill Thoreson, Brian Tovar, John Tuma, Les Turner, Greg Voeltz, Randy Walters, Kirk Wagner, Ermil Wertish, Doug Whited, Craig Wollman, Craig
76 *77 78 79 *80 81 *82 83 84 85 86	Phil Engle Mark Young Jim Fowler Darrell Hahn Ron Christensen Tom Osterberg Woody Bunch Bob Gissler Tim Sweeney Warren Stork Tom Decker Matt Blazey Don Bockhahn Brad Englund Lyle Ham Ron Junkman Les Odegaard Bo Rasmussen	DT OT OT TE TE SE TE OE TE LB HB OB DB TE OG TE	261 248 203 225 140 210 176 195 190 200 195 185 170 185 200 210 215	6-4 6-5 6-4 6-5 5-5 6-2 6-3 6-4 6-2 6-4 6-1 6-0 5-10 6-1 5-11 6-1	Fr So Sr Fr So So Fr Fr Fr Fr Fr	Norwalk, Conn. Yankton Doland Spencer, Iowa Brookings Pierre Stromburg, Neb. Fort Dodge, Iowa Wisner, Neb. Cold Spring, Minn. Brookings Grand Island, Neb. Canby, Minn. Caputo (R. C. Central) Manson, Iowa Brookings Regina, Sask., Canada	69 86 85 25 10 111 32 60 51 55 61 45 34	Simpson, Mike Somsen, Dan Stork, Warren Sweeney, Tim Timmerman, Bill Thoreson, Brian Tovar, John Tuma, Les Turner, Greg Voeltz, Randy Walters, Kirk Wagner, Ermil Wertish, Doug Whited, Craig Wollman, Craig Woods, Len
76 *77 78 79 *80 81 *82 83 84 85 86	Phil Engle Mark Young Jim Fowler Darrell Hahn Ron Christensen Tom Osterberg Woody Bunch Bob Gissler Tim Sweeney Warren Stork Tom Decker Matt Blazey Don Bockhahn Brad Englund Lyle Ham Ron Junkman Les Odegaard Bo Rasmussen Mike Simpson	DT OT OT TE TE SE TE OE TE LB HB OB DB TE OG TE	261 248 203 225 140 210 176 195 190 200 195 185 170 185 200 210	6-4 6-5 6-4 6-5 5-5 6-2 6-3 6-4 6-2 6-4 6-1 6-0 5-10 6-1 5-11	Fr So Sr Fr Sr Jr So So Fr Fr Fr Fr Fr	Norwalk, Conn. Yankton Doland Spencer, Iowa Brookings Pierre Stromburg, Neb. Fort Dodge, Iowa Wisner, Neb. Cold Spring, Minn. Brookings Grand Island, Neb. Canby, Minn. Caputo (R. C. Central) Manson, Iowa Brookings	75 69 86 85 25 10 11 32 60 51 55 61 45 34	Simpson, Mike Somsen, Dan Stork, Warren Sweeney, Tim Timmerman, Bill Thoreson, Brian Tovar, John Tuma, Les Turner, Greg Voeltz, Randy Walters, Kirk Wagner, Ermil Wertish, Doug Whited, Craig Wollman, Craig
76 *77 78 79 *80 81 *82 83 84 85 86	Phil Engle Mark Young Jim Fowler Darrell Hahn Ron Christensen Tom Osterberg Woody Bunch Bob Gissler Tim Sweeney Warren Stork Tom Decker Matt Blazey Don Bockhahn Brad Englund Lyle Ham Ron Junkman Les Odegaard Bo Rasmussen	DT OT OT TE TE SE TE OE TE LB HB OB DB TE OG TE	261 248 203 225 140 210 176 195 190 200 195 185 170 185 200 210 215 190	6-4 6-5 6-4 6-5 5-5 6-2 6-3 6-4 6-2 6-4 6-1 5-10 5-10 6-1 5-11 6-5 6-1	Fr So Sr Fr Sr So So Fr Fr Fr Fr Fr Fr	Norwalk, Conn. Yankton Doland Spencer, Iowa Brookings Pierre Stromburg, Neb. Fort Dodge, Iowa Wisner, Neb. Cold Spring, Minn. Brookings Grand Island, Neb. Canby, Minn. Caputo (R. C. Central) Manson, Iowa Brookings Regina, Sask., Canada Madison	69 86 85 25 10 111 32 60 51 55 61 45 34	Simpson, Mike Somsen, Dan Stork, Warren Sweeney, Tim Timmerman, Bill Thoreson, Brian Tovar, John Tuma, Les Turner, Greg Voeltz, Randy Walters, Kirk Wagner, Ermil Wertish, Doug Whited, Craig Wollman, Craig Woods, Len

WNAX, Hilson return in '72



Returning to the Jackrabbit lineup again this year are "old pro regulars" Norm Hilson and WNAX Radio from Yankton who will broadcast all SDSU football games at home and on the road under the sponsorship of Midwestern Homes of Rapid City, the American Dairy Association of South Dakota, the Holiday Inn of Brookings, the SDSU Student Association and the Alumni Association.

This marks the third year WNAX has carried Jackrabbit football games, in addition to seven seasons of bringing basketball games to SDSU fans. Midwestern Homes and the Dairy Association started sponsoring athletic events at SDSU in 1966 and have been with the WNAX-SDSU team ever since.

Hilson, who has been the play-by-play man for those games, has been at WNAX for 16 years. He graduated from Brown Broadcasting Institute in Minneapolis and was a disc jockey in Minnesota before taking on the Yankton job and subsequently tackling the chores of covering the Jackrabbits.

Hilson, who travels around 15,000 miles every year broadcasting sports events, and his wife

Grace are the parents of three boys.

In looking forward to this football season, Hilson said, "Coach John Gregory will do a top notch job. SDSU will be back on the winning side of the scoreboard, whether this year or not. The fortunes of SDSU football are in good hands. Coach Gregory relates to the athlete very well. He will build a winning football team here."

1972 NCC composite schedule

September

2-Mankato at NDSU

9—E. Montana at SDSU
St. Cloud at Mankato
Augie at Gustavus
Mont. State at UND
Montana at USD
UND at N. Arizona
Wis. State at UNI

16—SDSU at Mankato
Augie at Western Ill.
UND at Montana
USD at Idaho State
NDSU at Mont. State
UNI at Ill. State
S.W. Minn. at Mor-side.

23—Mankato at UNI St. Cloud at Augie USD at UND Youngstown at NDSU Mo-Rolla at SDSU Morningside at Neb.-

Omaha
30—NW Mo. at Mankato
Youngstown at SDSU
UND at Augie.
UNI at USD
Morningside at NDSU

October
7—Mankato at Chic. Circle

Augie at SDSU
UND at Morningside
Drake at USD
NDSU at UNI

14—Mankato at Western Ill.
Augie at NDSU
UND at SDSU
USD at Morningside
UNI at Drake

21—Augie at Mankato NDSU at UND SDSU at USD Morningside at UNI

28—Mankato at Morningside USD at Augie UNI at UND SDSU at NDSU

November

4—Mankato at UND
Augie at Morningside
NDSU at USD
SDSU at UNI

11—USD at Mankato
UNI at Augie
UND at Nevada
Morningside at SDSU

18—SDSU at Quantico

Marines

Future Jackrabbit schedules

1973

Sept. 8-at Southwest Minnesota

Sept. 15-Mankato State

Sept. 22-at Youngstown University

Sept. 29—Quantico Marines

Oct. 6-at Augustana

Oct. 13-at University of North Dakota

Oct. 20-University of South Dakota

Oct. 27-North Dakota State

Nov. 3—University of Northern Iowa

Nov. 10-at Morningside College

1974

Sept. 7—Southwest Minnesota

Sept. 14-at Mankato State

Sept. 21—Youngstown University

Sept. 28—Augustana College

Oct. 5-at North Dakota State

Oct. 12—University of North Dakota

Oct. 19-at University of North Dakota

Oct. 26-Morningside College

Nov. 2-at University of Northern Iowa

Nov. 16-to be announced later-away

1975 .

Sept. 6-at Southwest Minnesota

Sept. 13-Mankato State College

Sept. 20—Quantico Marines

Sept. 27-at Augustana College

Oct. 4—North Dakota State

Oct. 11-at University of North Dakota

Oct. 18—University of South Dakota

Oct. 25—at Morningside College
Nov. 1—University of Northern Iowa

Nov. 15-at Youngstown State University

Sept. 4—Southwest Minnesota

Sept. 11-Western Illinois University

Sept. 18-at Mankato State College

Sept. 25—University of Northern Colorado

Oct. 2-at North Dakota State

Oct. 9—Morningside College

Oct. 16—University of North Dakota

Oct. 23-at University of South Dakota Oct. 30-at University of Northern Iowa

Nov. 13—Augustana College

SDSU's thousand yard club

(1,000 yards or better total offense in a season)

			Tarus	Tarus	1 Otal
Player	Year	Plays	Rushing	Passing	Offense
Ron Meyer, QB	1964	297	-181	1385	1204
Dean Koster, QB	1961	159	28	1147	1175
Warren Williamson, HB	1950	151	1014	89	1103
Jerry Welch, QB	1954	171	625	478	1103
Ron Meyer, QB		165	-14	1091	1077
Darwin Gonnerman, TB, FB	1967	247	1023	17	1040
Darwin Gonnerman	1968	219	1023	Marie III	1023
Pete Retzlaff, FB	1951	142	1016		1016
Ron Meyer, QB	1965	317	-119	1132	1013
Pete Retzlaff, FB	1952	137	1008	The same of	1008

Career records of SDSU coaches

								Орр.
Period	Coach	Seasons	W	L	T	Pct.	Pts.	Pts.
1901	Mr. Morrison	1	3	2	0	.600	102	44
1902	L. L. Gilkey	1	3	2	0	.600	67	21
1904	J. Harrison Werner	1	4	2	1	.643	90	27
1905	William M. Blaine	1	2	3	0	.400	74	122
1906-08	William Juneau	3	11	6	1	.639	216	137
1909-10	J. M. Saunderson	2	5	5	2	.500	137	92
1911	Frederick Johnson	1	4	4	0	.500	60	89
1912-17	Harry "Buck" Ewing	6	26	12	2	.675	698	445
1919-27	C. A. "Jack" West	9	44	17	9	.693	1,179	413
1928-33	T. C. "Cy" Kasper	6	30	22	3	.573	897	524
1934-37	R. H. "Řed" Threlfall	4	17	19	2 -	.474	465	427
1938-40	Jack Barnes	3	14	10	1	.580	288	261
1941-46	Thurlo McCrady	5	11	17	3	.403	292	470
1947-68	Ralph Ginn	22	113	89	9	.535	4,604	3,824
1969	Dave Kragthorpe	_ 1	3	7	0	.300	175	227
1970-71	Dean Pryor	2	5	15	0	.250	238	492

Series records against '72 opponents

		1961		12	U. of No	rth Dake	ota
	2.23	1962		6			UND
Youngstown St		1963		25	1906	5	4
SDS		1964		20		6	24
19420	14	1965		41	1914	14	3
1968 23	20	1966		35	1915	0	0
1969 16	17	1967		34	1916		7
39	51	1968		21	1917	13	6
W-1; L-2; T -0		1969		20	1919	9	7
		1970		35	1920	3	6
		1971		13	1921		14
North Dakota St	ate U.	*** 00	911	699	1922	6	16
	N.D.		; L-21; T-5		1923		12
1903 0	85	Morning	gside Co	llege	1924	7	6
1908 11	5		SDS	Morn.	1926	6	0
1909 5	11	1922	48	0	1928	0	6
1910 6	3	1923	24	26	1929	6	7
1911 14	3	1924	34	0	1930	0	21
1913 7	6	1926	21	6		6	34
1915 21	0	1927		7		0	13
1917 21	14	1928	13	7		18	2
1919 0	0	1929	38	0		0	6
1920 27	7	1930	0	13		6	6
1921 54	0	1931	20	0		6	33
1922 13	0	1932	26	6		0	37
1923 13	14	1933		6		14	13
1924 14	0	1934		13		0	6
1925 3	3	1935		6		15	33
1926 21	0	1936		13		8	19
1927 34	0	1937		7	1948		31
1928 27	6	1938		13		0	19
1929 0	0		34	13	1950		21
1930 0	24	1940		6		21	12
1931 7	0		3	0	1952		6
1932 6	12		3	0	1953		13 20
1933 13	7		0	0			6
1934 38	0		13	0		14 14	13
1935 6	7		13 27	18 20		53	21
1936 0	7	1949		7		12	30
1937 13	6	1950 1951		26		6	0
1938 6	13	1952		25		23	27
1939 6 1940 7	0	1953		29		13	14
	0	1954		39		26	0
	25 0	1955		21		7	6
1942 14 1946 0	6	1956		13	1964		35
1946 0 1947 7	0	1959		34		7	14
1948 7	6		22	0		0	43
1949 33	13	1961	56	ő		7	9
1950 60	0	1962	41	7	1968	16	21
1950 7	7	1963	28	22	1969		13
1952 14	48	1004	32	21	1970	0	35
1953 32	14		20	25	1971	7	35
1954 50	13		21	41		898	721
1955 33	7	1967	24	15	W-20;	L-27; T-4	
1956 9	26	1968	43	14		THE STATE OF	
1957 32	14	1969	22	32			
1958 20	33	1970	44	24			
1959 6	8	1971	12	21			

1063 W-30; L-12; T-4

U. of Northern Iowa			
	SDS	UNI	
1935	13	22	
1936	13	. 0	
1937	0	33	
40	2	12	
41	0	21	
1942	0	38	
1945	7	58	
1946	6	6	
1948	7	33	
1949	14	13	
1950	34	13	
1951	48	6	
1952	34	47	
1953	52	19	
1954	41	20	
1955	34	21	
	31	27	
1957	23	20	
1958	13	8	
1959	12	14	
1960	0	12	
1961	36	13	
1962	13	13	
1963	27	13	
1964	14	23	
1965	0	41	
1966	7	13	
1967	16	17	
1968	10	38	
1969	14	24	
1970	8	24	
1971	0	23	
W/ 10	529 2; L-18; T-2	685	
Manka	to State		

Mankato State

	SDS	Man.
937	. 40	7
54	. 66	0
1957	_ 20	6
1964	. 6	7
1965	. 7	14
1970	. 19	43
1971	. 0	10
	158	87
W-3; L-4;	T-0	

U. of South Dakota

	303	CSD
1889	 . 6	6
1900	 . 0	17
1901	 . 0	22
1902	 . 0	10
1904	 6	6
1905	 . 0	17
1906	 0	22
1910	 0	33
1911	 6	15
1912	 7	73
1914	 0	12
1915	 0	7
1919	 13	6

1920	3	7
1921	9	Ċ
1922	7	7
1923	7	0
1924	10	3
1925	7	0
1926	0	0
1927	12	16
1928	13	0
1929	6	0
1930	13	6
1931	0	10
1932	0	0
1933	0	6
1933	14	0
1934	19	0
1935	2	7
1936	0	6
1937	2	12
1938	0	7
1939	7	21
1940	0	26
1941	0	40
1942	0	7
1946	20	0
1947	7	26
1948	0	33
1949	27	25
1950	54	28
1951	6	26
1952	21	21
1953	25	0
1954	20	19
1955	27	7
1956	14	19
1957	21	13
1958	7	28

7 1960 _____ 28 1961 34 1962 _____ 24 1963 61 0 1964 ... 10 1965 30 14 1966 22 18 1967 _____ 42 14 1968 32 55 196920 14 1970 26

1959

1971

748 W-26; L-31; T-6

18

37

880

Augustana College

	,		250
		SDS	AUG
1931		49	0
1946		_ 26	6
1947	4	33	12
1948		. 20	6
1949		. 28	0
1950		_ 20	12
1951		. 58	7
1952		_ 47	6
1953		. 55	0

1954	68	0
1955	 28	0
1956	20	21
1957	16	0
1958	20	6
1959	0	13
1960	20	21
1961	51	14
1962	28	7
1963	28	8
1964	27	14
1965	14	14
1966	19	13
1967	17	21
1968	47	27
1969	42	0
1970	6	22
1971	16	15
	793	265
	W-21; L-5; T-1	

U. of Missouri, Rolla

First game in series


Quantico Marines First game in series

Eastern Montana First game in series



All-time records with all opponents (1889-1971)


	2300	91130						100	All
Opponents	GP	W	L	T	Minnesota	6	0	6	0
Arizona		0	1	0	Minnesota "B"		1	0	0
Arkansas State	. 2	1	1	0	Minnesota, Duluth Branch.	2	1	1	0
Augustana		21	5	1	Minot Teachers		0	1	0
Bemidji State	4	3	1	0	Montana State	11	2	9	0
Bradley U.	1	0	1	0	Montana U.	2	0	2	0
Buena Vista		2	1	0	Moorhead State	3	3	0	O
Carleton	4	2	2	0	Morningside	46	30	12	4
Catholic U.	1	0	1	0	Nebraska		0	1	0
Central Iowa		1	0	0	Nebraska Wesleyan		0	0	1
Cincinnati	1	0	1	0	North Dakota		20	27	4
Colorado State College		6	2	0	North Dakota State		32	21	5
Colorado State U.	2	0	2	0	Northern Iowa		12	18	2
Columbus College	4	2	0	2	Northern (S. D.)		12	0	0
Concordia	2	0	i	ī	Northwest Missouri		1	0	0
Creighton	10	6	3	î	Oklahoma City U.		Ô	ĭ	Ö
Dakota State		3	0	î	Omaha U.		5	î	1
Dakota Wesleyan		12	9	2	Parsons (Iowa)		0	î	0
DePaul U.	2	0	2	0	Pipestone (City)		1	Ô	Ö
Des Moines U.		ĭ	0	0	Pipestone High	i	i	0	0
Detroit U.		î	1	0	S. D. State Army	î	î	0	0
Drake U.		i	8	0	Sioux Falls (City)		0	2	0
Duquesne		0	1	0	Sioux Falls High		1	0	0
Eastern Michigan		0	1	0	South Dakota Mines		5	2	1
Emporia State (Kan.)	1	1	0	0	South Dakota		26	31	6
Flandreau		5	0	0	Southern (S. D.)		20	0	0
Flandreau Indians	_	3	1	0	St. Cloud		5	1	0
Fresno State	_	0	1	0	St. John's		0	1	0
Gustavus Adolphus		2	0	0	St. Louis U		1	1	0
Hamlin U.		4	1	0	St. Norbert		1	1	0
Hawaii U.		1			St. Olaf		3	1	0
			0	0			1	0	0
Huron College		22	3	0	St. Regis		5	2	CEN
Idaho State		0					1	0	(D)
Iowa State			2	0	Tampa U.				0
Kansas State		0	2	0	Toland's		1	0	0
Kansas U.		2	1	0	Toledo	_	1	0	0
LaCrosse State		0	1	0	Trinity	_	1	0	0
Loras			3	0	Watertown	_			_
Loyola		0	1	1	Wayne (Mich.)		1	2	0
Luther		1	0	0	Weber State		0	2	0
Macalester	2	1	0	1	Westmar		2	0	0
Madison High		1	0	0	West Texas State		0	1	0
Mankato State		3	4	0	Wichita		1	4	0
Manitoba U.		1	0	0	Wisconsin		1	8	0
Marquette		0	5	0	Yankton College	14	9	4	1
Michigan Normal		1	1	0	Youngstown	3	1	2	0
Michigan State	1	0	1	0					



"Ralph Ginn was the dean of the North Central Conference Coaches when I entered the league in 1958 ... I learned to appreciate him not only as an outstanding football coach but as a very gentle person."

STAN SHERIFF HEAD FOOTBALL COACH UNIVERSITY OF NORTHERN IOWA

Z 五



a Tribute to Mr. Football

"Young men will do what they are taught to do. I believe a good coach knows his players and is interested in individuals. You seldom find a player with all the natural ability. It's up to the coach to teach the player to take advantage of his attributes and to learn to live with his shortcomings. The same is true with a football team. You take what you have and make the most of it. Coaching is placing your personnel in the right places, and then doing what you know you can do the best and forgetting about what you know you can't do."-RALPH GINN







Chances are slim that a ninth grader will break a leg in the first football game of his career.

Odds are against a coach ending a career winning 60 percent of the games he's played in or coached. And not many can claim to have won a conference championship 40 percent of the time.

The exception, of course, was Ralph Ginn, a man synonymous with Jackrabbit football. The SDSU grid boss set aside his yellow and blue playbook in the fall of 1968 after 47 years in the game as a player of some note and as one of the most successful coaches around.

From his first fooball encounter back in Lenox, Iowa, in 1923 when a burly opponent smashed into Ralph's leg and put him out of action until his sophomore year, Ginn played or coached in 411 football games.

Ralph guided the football fortunes of the SDSU Jackrabbits for 22 years, and in that span Ginn teams copped nine conference championships. They won 113 games, lost 89, and tied 9.

Coach Ginn scouted more Coyotes and Chiefs, bounced in buses more miles to places like Cedar Falls and Fargo, watched more game movies on Sunday evenings, and ate more chicken and ham on postseason banquet circuits than any man ever in the league.

Ralph Ginn came to South Dakota State in 1947 as the school's 14th football coach. He lost his first game 28-0, against Loras College.

Ginn was named North Central Conference Coach of the Year in 1950, he was a two-time winner of the South Dakota College Coach of the Year award, and a two-time winner of the Midwest Regional and American Football Coaches Association Coach of the Year honor.

After his retirement from football in 1968 Ralph became South Dakota chairman of the chairman of the chairman of the American Cancer Crusade, then served as chairman of the Cancer Crusade Committee as a member of the Cancer Crusade Board of Directors. In the 1970 general election he won the post of South Dakota Commissioner of School and Public Lands.

On May 3, 1972 Ralph was honored as one of two coaches in the nation selected to the Helms College Football Hall of Fame.

Commenting on Ralph's selection for the award, Stan Marshall, SDSU athletic director said, "All of us connected with South Dakota State University are elated that the Helms Foundation has chosen to honor Ralph. During the times served as our football coach he was Mr. Football in the conference and the entire upper Midwest. While his nine conference championship teams attest to his football ability, a greater testimony is the admiration and respect accorded him by his former players and opponents."

On May 26, 1972, twenty-three days later, Mr. Football died.

"South Dakota lost a tremendous citizen when cancer took the life of Ralph Ginn," said Don Lindner, sports editor of the Rapid City Journal. "He was one of the most respected and admired names in South Dakota athletics . . . He found success in coaching championship football teams but he probably was admired most for his honesty, responsibility, and high integrity."

year-by-year football record



Full S	eason Re	cord		NCC R		20	
Year	W-L-T	TP	OP	W-L-T	TP	OP	Standir
1947	4-5-0	123	211	3-1-0	60	38	3
1948	4-6-0	107	203	2-4-0	53	127	T-4
1949	7-3-0	183	175	5-1-0	129	90	T-l
1950	9-0-1	381	116	5-0-1	220	81	1
1951	8-1-1	311	105	4-1-1	168	84	2
1952	4-4-1	287	230	3-2-1	215	153	T-3
1953	5-3-1	247	186	5-0-1	208	75	1
1954	7-2-0	338	151	5-1-0	247	111	T-1
1955	6-2-1	197	114	5-0-1	157	62	1
1956	4-5-0	137	212	3-3-0	116	119	T-4
1957	6-2-1	185	119	5-0-1	152	75	1
1958	4-5-0	123	158	3-3-0	98	111	T-3
1959	2-7-0	80	153	2-4-0	68	76	6
1960	5-4-1	170	135	2-3-1	107	81	T-4
1961	8-2-0	376	97	5-1-0	221	59	T-1
1962	7-2-1	238	70	5-0-1	149	33	T-1
1963	9-1-0	278	166	6-0-0	191	74	1
1964	2-8-0	170	243	2-4-0	121	123	T-4
1965	1-8-1	111	247	1-4-1	84	149	T-5
1966	3-7-0	129	280	2-4-0	75	163	T-4
1967	4-6-0	186	185	2-4-0	120	110	T-4
1968	4-6-0	247	259	2-4-0	151	176	T-4

North Central Conference record book

North Central Conference members

		Location	
South Dakota State University	6,700	Brookings, S. D.	13,500
Augustana College	2,600	Sioux Falls, S. D	72,000
University of South Dakota			
North Dakota State University			
University of North Dakota			
University of Northern Iowa			
Morningside College			
Mankato State College	14,000	Mankato, Minn	40,000

Final 1971 NCC standings	N	CC			Overa	11		
was a second of the way of the wa		L	Т	W	L	T	TP	Opp.
University of North Dakota 5		1	0	6	3	1	295	142
North Dakota State University4	Į.	2	0	7	2	0	247	104
University of Northern Iowa		2	0	4	5	0	106	117
Morningside College		3	0	7	3	0	229	253
University of South Dakota 3		3	0	3	7	0	175	191
South Dakota State University 2		4	0	3	7	0	109	223
Augustana College)	6	0	1	8	1	111	223
*Mankato State College			11 21	7	3	0	164	103
*Mankato was not eligible for title before 1972 se								

19 71 NCC all-conference team

Offer	sive team		Defe	nsive Team	
Pos.	Name	School	Pos.	Name	School
E	Larry Skartvedt	UNI	E	Mike Allen	UNI
E	Bill Asprey		E	*Jerry Skogmo	UND
E	Joe Trudeau	USD	T	John Divine	
T	Terry Kremeier		T	Frank Landy	UND
T	Bob Erickson		T	Doug Schindler	
) G G	*Gene Macken	USD	LB	*Jim LeClair	UND
G	John Gist	UND	LB	Jim Heinitz	
C	Bill Blake		LB	Bob Lee	UNI
QB	*Mike Bentson	NDSU	DB	*Mike Olson	Augustana
ĤВ	*Dave Bigler		DB	°°Dan Martinson	
HB	Tom Varichak	NĎSU	DB	John Sanders	USD
HB	Terry Nutter		DB	Mike Woodley	

^{*}Indicates were named to honor squad last year.

North Central Conference records Team highs

Scoring: Best game ave. season—41.2 pts., SDS, 1954
Total Offense: Best game ave. season—497.5 yds., NDSU, 1969
Rushing: Highest game ave. season—361.5 yds., NDSU, 1969
Passing: Best game ave. season—275.6 yds., UND, 1966
Total Defense: Smallest ave. yield season—114.7 yds., NDSU, 1965
Rushing Defense: Smallest ave. yield season—16 yds., NDSU, 1965
Passing Defense: Smallest ave. yield season—26.8 yds., NDSU, 1953

Victories: Most for season-6, USD, 1951; UNI, 1960; SDS, 1963; NDSU, 1965; NDSU, 1968; NDSU, 1969; NDSU, 1970 (all 6-0-0)

[•] Indicates named to honor squad last two years.

Individual record highs

Individual highs

Scoring: Most points season—72, Warren Williamson, SDS, 1950 Total Offense: Most yds. season—1,436, Corey Colehour, UND, 1966

Rushing: Most net yds. game-257, Dave Williamson, UND, 1966 Most net yds. season -836, Paul Hatchett, 1968

Passing: Most net yds. season-1,555, Corey Colehour, UND, 1966 (completed 116 of 216) Most completions season-116, Corey Colehour, UND, 1966 (1,555 yds.)

Touchdown Passes: 14, Ron Meyers, SDSU, 1963

Receiving: Most yds. gained season—677, Ken Hoogensen, Morn., 1964 Most catches season—52, Gary Pettit, Morn., 1968

Punting: Best ave. season (over 10 kicks)-43.6 yds., Wayne Aults, USD, 1956 Kickoff Returns: Most yds. season-495, Dan Duskin, Morn., 1966 (24 returns)

Punt Returns: Most yds. season-248, Gary Boner, SDS, 1962 (17 returns)

Cumulative Punt, Kickoff Returns: Most yds. season-594, Dan Duskin, Morn., 1966 (34 returns-10 punts, 99 yds., 24 kickoffs, 495 yds.)

NCC gridiron championships

1922-South Dakota State

1923-Morningside

1924—South Dakota State

1925-Creighton and North Dakota State

1926-South Dakota State

1927-Creighton and University of South Dakota

1928—University of North Dakota

1929-University of North Dakota

1930-University of North Dakota

1931-University of North Dakota

1932-North Dakota State

1933-South Dakota State 1934-University of North Dakota

1935-North Dakota State

1936—University of North Dakota

1937-University of North Dakota

1938–University of South Dakota

1939-South Dakota State, University of South Dakota, University of North Dakota

1940-University of Northern Iowa

1941—University of Northern Iowa

1942—University of Northern Iowa and Augustana

1943-45—no conference competition

1946—University of Northern Iowa

1947—University of Northern Iowa and University of South Dakota

1948—University of Northern Iowa

1949-South Dakota State and University of Northern Iowa

1950-South Dakota State

1951—University of South Dakota

1952—University of Northern Iowa

1953—South Dakota State 1954—South Dakota State and Morningside

1955-South Dakota State

1956-Morningside

1957-South Dakota State

1958-University of North Dakota

1959-Augustana

1960-University of Northern Iowa

1961-South Dakota State and University of Northern Iowa

1962-South Dakota State and University of Northern Iowa

1963—South Dakota State

1964—University of Northern Iowa, University of North Dakota, North Dakota State

1965-North Dakota State

1966-North Dakota State and University of North Dakota

1967-North Dakota State 1968-North Dakota State

1969-North Dakota State

1970–North Dakota State

1971-University of North Dakota

Panthers claim all-sports title

The University of Northern Iowa won the North Central Conference 1971-72 All-Sports Championship with a total of 147 points. North Dakota State was second with 127, Mankato was hird with 120 and South Dakota State was fourth with 117.

Points were awarded on the basis of 16 points for a first place, 14 for second, 12 for third, etc., in 11 varsity sports in the NCC. Other schools' totals were UND 96, USD 83, Morningside

43 and Augustana 39.

UNI had four championships to its credit in swimming, wrestling, tennis and baseball. NDSU had titles in cross country and indoor and outdoor track, while Mankato was first in gymnastics and golf. SDSU failed to win a championship, but had seconds in cross country, indoor and outdoor track and a tie in basketball.

The University of North Dakota's only title came in football, and it put the Sioux in a tie with the Jackrabbits for the most outright championships with nine. But SDSU still has the most titles with nine outright and five ties, while UND has nine outright and three ties.

Box score for NCC grid titles

Team	Won	Tie	Last Title
South Dakota State University	9	5	1963
University of North Dakota		3	1971
University of Northern Iowa	6	6	1964
North Dakota State University	_ 7	3	1970
University of South Dakota	2	3	1951
Morningside College		1	1956
Augustana College	1	1	1959
*Creighton University	0	2	1927

^{*}No longer member of conference.

Jackrabbits in the pros

Former SDSU players who played in the pros

Paul Sheeks, 1921-22, Akron
Weldon Erickson, 1922, Minneapolis
John Beasey, 1924, Green Bay
Weert Englemann, 1930-33, Green Bay
Raymond Jenison, 1931, Green Bay
Israel Ginsberg, 1935, Boston
Alfred Arndt, 1935, Pittsburgh, Boston
Paul Miller, 1936-38, Green Bay
Mark Barber, 1937, Cleveland
Robert Pylman, 1938-39, Philadelphia
Douglas Eggers, 1954-57, Baltimore; 1958,
Chicago Cardinals

Dominic Klawitter, 1956, Chicago Bears Pete Retzlaff, 1956, Detroit; 1956-66, Philadelphia

Wayne Rasmussen, 1964 to present, Detroit Ron Meyer, 1966, Pittsburgh Steelers Jim Langer, 1970 to present, Miami

Former SDSU players drafted by the pros

- '39 Bob Riddell, end, Philadelphia '51 Harry Gibbons, back, Detroit
 - Dick Peot, tackle, Detroit
- '53 Pete Retzlaff, back-end, Detroit '55 Jerry Welch, back, Baltimore
- '56 Dominic Klawitter, center, Chicago Bears
- '57 Harwood Hoeft, end, Baltimore
- '58 Wayne Hansel, tackle, New York '59 Leroy Bergan, tackle, Baltimore
- '61 Leland Bondhus, tackle, Green Bay
- '62 Joe Thorne, back, Green Bay Ron Frank, tackle, San Fransisco
- '64 Wayne Rasmussen, defensive back, Detroit
- '66 Ron Meyers, quarterback, Chicago Ed Maras, end, Green Bay
- '69 Tim Roth, defensive end, Oakland Jim Langer, linebacker, Cleveland Browns
- '70 Tom Jones, split end, Dallas Cowboys

Jackrabbit record book

RUSHING—Individual

Most carries 1 game-41, Darwin Gonnerman vs. Augustana, 1967

Most carries 1 season-244, Darwin Gonnerman, 1967

Most net yards 1 game—224, Darwin Gonnerman vs. Drake U., 1967

Most net yards 1 season-1,023, Darwin Gonnerman, 1967 and 1968

Best 1 season average—112 yards per game, Pete Retzlaff, 1952

Most carries career—622, Darwin Gonnerman, 1966-68

Most net yards career-2,598, Darwin Gonnerman, 1966-68 (3 seasons)

RUSHING—Team

Most carries 1 game-84 vs. Augustana, 1952 Most carries 1 season-624 in 1951

Most net yards 1 game-532 vs. Augustana, 1951

Most net yards 1 season—3,685 in 1951 Fewest net yards 1 game—minus 17 vs. Nebraska, 1963

Fewest net yards 1 season-509 in 1965

PASSING—Individual

Most attempts 1 game—39, John Moller vs. USD, 1970

Most attempts 1 season—254, Ron Meyer, 1965

Most attempts career—598, Ron Meyer, 1963-65

Most completions 1 game—23, Ron Meyer vs. Arkansas State, 1963

Most completions 1 season-114 (of 254), Ron Meyer, 1965

Most completions career-290 (of 598), Ron Meyer, 1963-65

Most passes had intercepted 1 game-5, Larry Armstrong vs. Mankato, 1970; Fred Richardson vs Morningside, 1971

Most passes had intercepted 1 season—14, John Moller, 1969

Most passes had intercepted career—31, John Moller, 1969-71

Most net yards 1 game-289, Ron Meyer vs. Arkansas State, 1963

Most net yards 1 season-1,385, Ron Meyer, 1964

Most net yards career-3,608, Ron Meyer, 1963-65

Most TD passes 1 game-4, Herb Bartling vs. NDSU, 1949; Ron Meyer vs. NDSU, 1963 Most TD passes 1 season-19, Ron Meyer,

1963
Most TD passes career—41 Ron Meyer 1963

Most TD passes career—41, Ron Meyer, 1963-65

PASSING—Team

Most attempts 1 game—44 vs. NDSU, 1965 Most attempts 1 season—317 in 1965

Most completions 1 game-23 vs. Arkansa State, 1963

Most completions 1 season—134 in 1965 Most passes had intercepted 1 game—6 vs.

Mankato, 1970

Most passes had intercepted 1 season-25 in 1970

Fewest passes had intercepted 1 season—4 in 1963 (10 games); 1955 (9 games) Most net yards 1 game — 289 vs. Arkansas

State, 1963

Most net yards 1 season-1,419 in 1964

Most TD passes 1 game-5 vs. UND, 1957; USD, 1963

Most TD passes 1 season-23 in 1963

RECEIVING

Most catches 1 game-11, Wayne Rasmussen vs. Arkansas State, 1963

Most catches 1 season—37, Jack Rohrs in 1965 Most catches career—89, Ed Maras, 1963-65 Most yards 1 game—171, Dal Eisenbraun vs.

UNI, 1956 (7 cgt., 3 TD)

Most yards 1 season-470, Roger Eischens, 1961

Most yards career-1,098, Ed Maras, 1963-65 Most TD catches 1 game-4, Don Bartlett vs. NDSU, 1949

Most TD catches 1 season—7, Wayne Rasmussen, 1963

Most TD catches career-16, Wayne Rasmussen, 1961-63

Longest sooring pass—80 yds., Nig Johnson to Dal Eisenbraun vs. UNI, 1956

TOTAL OFFENSE—Individual

Most attempts 1 game — 46, Ron Meyer vs. Augustana; NDSU; UND, 1965

Most attempts 1 season - 317, Ron Meyer, 1965

Most attempts career—779, Ron Meyer, 1963-65

Most yards 1 game - 316, Ron Meyer vs. Arkansas State, 1963

Most yards 1 season—1,204, Ron Meyer, 1964 Most yards career—3,294, Ron Meyer, 1963-65

TOTAL OFFENSE—Team

Most yards 1 game-638 vs. Bemidji Teachers, 1951

Most yards 1 season-4,377 in 1951

Most plays attempted 1 game-100 vs. NDSU, 1968

Most plays attempted 1 season—825 in 1969

PUNTING—Individual

Most punts 1 game-16, Mike Doty vs UND (40.0 ave.), 1971

Most punts season-83, Mike Doty (35.6 ave.), 1971

Ingest punt — 70 yds. (Larry Armstrong vs. UND, 1970

Best season ave. (min. 25)-36.9 yds. (31 kicks), Len Spanjers, 1957

PUNTING—Team

Most punts 1 game-16 vs UND (40.0 ave.). 1971

Most punts season-86 (34.4 ave.), 1971

Best ave. 1 game (min. 3) -45.0 yds. (4 kicks) vs. USD, 1958

Best ave. season-36.8 yds. (80 kicks), 1969

SCORING—Individual

Most TD's 1 season-14, Warren Williamson, 1950; D. Gonnerman, 1968

Most FG's 1 season-9 (of 18), John Stone, 1962 (Includes 2 blkd.)

Most Pts. kicking 1 season-51, John Stone (24 PAT, 9 FG), 1962

Most Pts. kicking career—84, John Stone (55 PAT, 9 FG), 1960-62

Most scoring 1 game—30, Darwin Gonnerman vs. Augustana, 1968

Most scoring 1 season—102, Darwin Gonnerman, 1967

Most scoring career-221, Jerry Welch, 1951-54

Most conversion kicks 1 season—36, George Medchill, 1950; Dick Craddock, 1951 Best conversion percentage—.938 (15 of 16), Darwin Gonnerman, 1967

SCORING—Team

Most scoring 1 game-85 vs. Columbus, 1922 Most scoring 1 season-381 in 1950 Largest margin of victory-85-0 vs. Columbus, 1922

PASS INTERCEPTION RETURNS— Individual

Most interceptions 1 game—3, Buck Osborne vs. St. Cloud, 1952; Daryl Martin vs. UND, 1962; Rick Heard vs. Morningside, 1970 Most interceptions 1 season—7, Wayne Rasmussen, 1963

Most interceptions career—12, Wayne Rasmussen, 1961-63

Longest return - 85 yds., Roger Eischens (TD) vs. Toledo, 1962

PASS INTERCEPTIONS—Team

ost interceptions 1 game-6 vs. Augustana, 1950; St. Cloud, 1952

ost interceptions 1 season—25 in 1970 Most yds. return 1 game—140 vs. Morningside (4 ret.), 1961

Most yds. return 1 season-349 in 1964 (17 ret.)

PUNT RETURNS—Individual

Longest runback — 95 yds. (TD), Darwin Gonnerman vs. NDSU, 1966

Most returns 1 season—24, Gary Boner, 1962 Most yds. return 1 season—389, Gary Boner, 1962

Most yds. return career-675, Jerry Welch, 1951-54-(41 ret., 16.0 ave.)

PUNT RETURNS—Team

Most runbacks 1 game-8 vs. St. Cloud, 1961 Most runbacks 1 season-44 in 1961 (407 yds. ret.)

Most yds. ret. 1 game-128 vs. St. Cloud in 1961

Most yds. ret. 1 season—572 (41 ret.) in 1962 Best return ave. 1 season—15.1 (18 ret.) in 1955

KICKOFF RETURNS—Individual

Most runbacks 1 game-9, Jerry Welch vs. Iowa State, 1952

Most runbacks 1 season—31, Reed Sanderson, 1964; Darwin Connerman, 1966

Most runbacks career-75, Darwin Gonnerman, 1966-68

Most yds. return 1 game-258, Jerry Welch vs. Iowa State, 1952 (9 ret.)

Most yds. return 1 season—725, Darwin Gonnerman, 1966

Most yds. return career-1,841, Darwin Gonnerman (75 ret.) 1966-68

Longest return-97 yds. (TD), Phil Houser vs. Augustana, 1970

KICKOFF RETURNS—Team

Most runbacks 1 game -10 (164 yds.) vs. Arizona, 1956 Most runbacks 1 season-52 in 1966

Most yds. ret. 1 game-258 vs. Iowa State, 1952

Most yds. ret. 1 season-1,093 in 1966 Best ret. ave. season-24.9 (40 ret.), 1968

DEFENSE

Fewest yds. rushing by opp. 1 game-2, Mankato State, 1954

Fewest yds. rushing by opp. 1 season—1,061 in 1955 (9 games)

Most yds. rushing by opp. 1 game-460, U. Montana, 1969
Most yds. rushing by opp. 1 season-2,604 in

1964 (10 games)

Most yds. passing by opp. 1 game—392, Morningside, 1970

Fewest yds. passing by opp. 1 season-481 in 1960

Most yds. passing by opp. 1 season—1,852 in 1968

Most passes compl. by opp. 1 game - 23, Morningside, 1970

Most passes compl. by opp. 1 season-142 in 1968

Most TD passes by opp. 1 game - 6, USD, 1968

Most TD passes by opp. 1 season—23 in 1968 Fewest TD passes by opp. 1 season—2 in 1951 (10 games); 1959 (9 games)

Fewest net yds. by opp. 1 game-53, Mankato State, 1954

Fewest net yds. by opp. 1 season-1,688 in 1955 (9 games)

Most net yds. by opp. 1 game - 611, U. Montana, 1969

Most net yds. by opp. 1 season - 3,608 in

Most first downs by opp. 1 game-30, Arizona,

1956

Fewest first downs by opp. 1 game-3, USD, 1962

Most points by opp. 1 game-86-6 by Kansas, 1947

Most points by opp. 1 season—280 in 1966 (10 games)

Most TDs by opp. 1 game-9 by Arizona, 1956

MISCELLANEOUS

Longest sustained drive - 99 yds. 2'6" vs. USD, 1955

Longest scoring scrimmage run-91 yards, Jerry Welch vs. St. Thomas, 1954

Most yds. kickoff and punt returns 1 season— 958, Darwin Gonnerman, 1968 (6 punts— 78 yds.; 25 kickoffs—720 yds.)

Most games won 1 season—9 in 1928, 1950, 1963

Most punts blocked 1 season-5 in 1957

Longest consecutive game scoring streak—50, last 3 games in 1949 through first 2 games in 1956

Longest field goal-46 yds., Dean Krogman, 1970

Most field goals 1 game—3, Frank Kelley, 1926; Bob Nelson vs. USD, 1966

MOST COMBINED POINTS

92	Kansas U. (6-86)	1947
87	University of South Dakota (32-55)	
85	North Dakota State (0-85)	1903
	Columbus College (85-0)	1922
	University of South Dakota (54-28)	1950
81	Minnesota U. (0-81)	1905
81	University of Northern Iowa (34-47)	1952
80	University of South Dakota (7-73)	1912
76	Iowa State U. (19-57)	1952 ¬
74	University of North Dakota (53-21)	
74	Augustana (47-27)	1968
73	Morningside (34-39)	1954
73	St. Cloud State (73-0)	1961
FO	OTBALL HISTORY	

Highest Jackrabbit Scores

1922 Columbus College	85-0
1961 St. Cloud State	
1915 Yankton College	72-0
1929*Western Union	72-0
1954 Augustana College	68-0
1927 Huron College	67-0
1954 Mankato State	
1917 Gustavus Adolphus	64-0
1928 Dakota Wesleyan	63-0
1946 Manitoba U.	61-0
1963 University of South Dakota	61-0

*Now known as Westmar College

Highest Opponent Scores

	nighesi Opponeni scores	
1947	Kansas University	6-86
	North Dakota State	0-85
1905	University of Minnesota	0-81
1912	University of South Dakota	7-73
1917	University of Minnesota	0-64
	University of Arizona	0-60
1945	U. of Northern Iowa	7-58
1930	Wisconsin U.	7-58
1963	Nebraska U.	7-58
	Montana U.	0-58
1899	Dakota Wesleyan	0-57
1966	University of North Dakota	0-43
1965	University of Northern Iowa	0-41

SDSU year-by-year football record

E	11 Sa	nean Pag	ord			NCC Re	nord			
		ason Red W-L-T	Pct.	TP	OP	W-L-T	TP	OP.	Standing	Coach
	889 897	0-0-1 0-1-0	.500	6 0	6 22	No Con	ference	Play		Unavailable Unavailable
	898	1-1-1	.500	68	11	No Con	ference	Play	- T	Unavailable
	899	3-1-0	.750	90	62	No Con	ference	Play	Mary Mary	Unavailable
_	900	4-1-0	.800	128	23	No Con	ference	Play		Unavailable
	901	3-2-0	.600	102	44	No Con	ference	Play		Mr. Morrison
19	902	3-2-0	.600	67	21	No Con	ference	Play		L. L. Gilkey
19	903	1-2-0	.333	28	95	No Cor	nference	Play	-	Unavailable
	904	4-2-1	.643	90	27	No Con	ference	Play	Carry Co.	J. Harris Werner
	905	2-3-0	.400	74	122	No Con	terence	Play	Name and Address	Wm. M. Blaine
	906	3-1-0	.750	52	34	No Con	iterence	Play		Wm. Juneau
	90 7 908	5-2-0 3-3-1	.714 .500	108 56	42 61	No Con	ference	Play		Wm. Juneau Wm. Juneau
	909	1-3-0	.250	61	28	No Con	ference	Play		J. M. Saunderson
	910	4-2-2	.625	76	64	No Con	ference	Play	A CONTRACTOR	J. M. Saunderson
	911	4-4-0	.500	60	89	No Con	ference	Play		Frederick Johnson
	912	2-3-1	.417	46	136	No Con	ference	Plav		Harry "Buck" Ewing
19	913	5-3-0	.625	147	82	No Con	terence	Play .		Harry "Buck" Ewing
19	914	5-2-0	.714	93	60	No Con	terence	Plav _		Harry Buck Ewing
	915	5-1-1	.786	163	7	No Con	ference	Play_		Harry "Buck" Ewing
_	916	4-2-0	.667	100	76	No Con	ference	Play _		Harry "Buck" Ewing
	917	5-1-0	.833	149	84		ference	Play		Harry "Buck" Ewing
_	918	411		Games-				n1		C 4 "T 1" TT
	919	4-1-1	.750	78	20	No Con	ference	Play		C. A. "Jack" West C. A. "Jack" West
	920 921	4-2-1 7-1-0	.643 .875	66 255	27 38	No Con	forence	Play		C. A. 'Jack' West
	922	5-2-1	.688	202	57	4-1-1	111	37	1	C. A. "Jack" West
	923	3-4-0	.429	121	85	2-3-0	78	51	4	C. A. "Jack" West
	924	6-1-0	.857	91	28	5-0-0	75	16	i	C. A. "Jack" West
	925	2-3-2	.400	20	45	1-1-2	13	25	5	C. A. "Jack" West
19	926	8-0-3	.864	157	24	3-0-2	56	14	1	C. A. "Jack" West
19	927	5-3-1	.611	189	89	2-2-0	90	36	3	C. A. "Jack" West
	928	9-1-0	.900	230	25	3-1-0	53	19	2	T. C. "Cy" Kasper
1000	929	5-4-1	.550	237	55	2-1-1	50	7	2	T. C. "Cy" Kasper T. C. "Cy" Kasper
	930	2-6-1	.278	48	197	1-3-0	13	64	4	T. C. "Cy" Kasper
	931	6-3-0	.667	194	78	2-2-0	33	44	2	T. C. "Cy" Kasper
	932 933	2-5-1 6-3-0	.313 .667	70 118	96 73	1-2-1 4-0-0	32 66	31 15	4	T. C. "Cy" Kasper T. C. "Cy" Kasper T. C. "Cy" Kasper
	934	6-4-0	.600	189	72	2-2-0	65	19	1	R. H. "Red" Threlfall
	935	4-4-1	.500	123	92	1-3-1	39	48		R. H. "Red" Threlfall
	936	3-6-1	.350	51	116	1-4-1	19	59		R. H. "Red" Threlfall
	937	4-5-0	.444	102	147	2-3-0	44	58		R. H. "Red" Threlfall
19	938	3-5-0	.375	69	109	2-3-0	48	76	4	Jack Barnes
19	939	7-2-0	.778	141	95	4-1-0	68	53	T-1	Jack Barnes
	940	4-3-1	.563	78	57	2-3-1	16	50		Jack Barnes
	941	2-5-0	.286	32	131	1-5-0		131		Thurlo McCrady
	942	4-4-0	.500	65 N - C -	92	3-3-0	45	64	4	Thurlo McCrady
	943	110	E00			orld War I No Cor		Plan		Thurs McCrody
	944 945	1-1-0 1-4-1	.500 .250	13 51	27 144					Thurlo McCrady Thurlo McCrady
	946	3-3-2	.500	131	76	2-1-2	52	18	3	Thurlo McCrady
	947	4-5-0	.444	123	211	3-1-0	60	38	3	Ralph Ginn
	948	4-6-0	.400	107	203	2-4-0	53	127	T-4	Ralph Ginn
	949	7-3-0	.700	183	175	5-1-0	129	90		Ralph Ginn
19	950	9-0-1	.950	381	116	5-0-1	220	81		Ralph Ginn
	951	8-1-1	.850	311	105	4-1-1	168	84	2	Ralph Ginn
	952	4-4-1	.500	287	230	3-2-1		153		Ralph Ginn
19	953	5-3-1	.611	247	186	5-0-1	208	75	1	Ralph Ginn

1954	7-2-0	.778	338	151	5-1-0	247	111	T-1	Ralph Ginn
1955	6-2-1	.813	197	114	5-0-1	157	62	1	Ralph Ginn
1956	4-5-0	.444	137	212	3-3-0	116	119	T-4	Ralph Ginn
1957	6-2-1	.722	185	119	5-0-1	152	75	1	Ralph Ginn
1958	4-5-0	.444	123	158	3-3-0	98	111	T-3	Ralph Ginn
1959	2-7-0	.222	80	153	2-4-0	68	76	6	Ralph Ginn
1960	5-4-1	.550	170	135	2-3-1	107	81	T-4	Ralph Ginn
1961	8-2-0	.800	376	97	5-1-0	221	59	T-1 .	Ralph Ginn
1962	7-2-1	.750	238	70	5-0-1	149	33	T-1	Ralph Ginn
1963	9-1-0	.900	278	166	6-0-0	191	74	1	Ralph Ginn
1964	2-8-0	.200	170	243	2-4-0	121	123	T-4	Ralph Ginn
1965	1-8-1	.150	111	247	1-4-1	84	149	T-5.	Ralph Ginn
1966	3-7-0	.300	129	280	2-4-0	75	163	T-4	Ralph Ginn
1967	4-6-0	.400	186	185	2-4-0	120	110	T-4	Ralph Ginn
1968	4-6-0	.400	247	259	2-4-0	151	176		Ralph Ginn
1969	3-7-0	.300	175	227	3-3-0	130	96	T-3	Dave Kragthrope
1970	2-8-0	.200	129	269	1-5-0	61	167	T-6	Dean Pryor
1971	3-7-0	.300	109	223	2-4-0	73	144	6-	Dean Pryor
304-	238-35	.556	9,904	7,825	133-100-21	4,458	3,512		The state of the s

Hobo Day results_

(Won 34, Lost 18, Tied 5)


SDS **Opponents** 1912- 6 Yankton 1913-36 School of 0 Mines 1914-14 North Dakota 1915- 0 South Dakota 1916-14 North Dakota 1917-21 N. D. State 1918-No Game-WW I 1919- 9 North Dakota 1920-14 Hamline 1921-27 North Dakota 14 1922- 7 South Dakota 7 tie 1923-27 Creighton 20 1924-10 South Dakota 3 1925- 0 Creighton 19 1926- 0 South Dakota 0 tie 1927-44 Morningside 1928-13 South Dakota 1929- 6 North Dakota 1930-13 South Dakota 6

1931- 6 North Dakota 34 1932- 0 South Dakota 0 tie 1933-18 North Dakota 1934-19 South Dakota 1935- 6North Dakota 6 tie 1936- 0 South Dakota 1937-20 Wichita 1938- 0 South Dakota 1939-14 North Dakota 13 1940- 0 South Dakota 26 1941-15 North Dakota 33 1942- 0 South Dakota 7 1943-(Two Army Special Training Teams played 6-6 tie) 1944- 6 SDS ERC (Army) 1945-25 Hamline 0 1946-26 Augustana 6 1947- 7 South Dakota 26 1948-20 Augustana 1949-27 South Dakota 25

1951- 6 South Dakota 26 1952-60 North Dakota 6 1953-13 St. John's (Minn.)

1954-34 North Dakota 20 1955-27 South Dakota 7 1956-14 North Dakota 13 1957-21 South Dakota 13 1958-12 North Dakota 30 1959-12 South Dakota 7 1960-23 North Dakota 27 1961-34 South Dakota 6 1962-26 North Dakota 0 1963-61 South Dakota 0 1964-28 North Dakota 35 1965-30 South Dakota 14 1966- 0 North Dakota 43 1967-42 South Dakota 14 1968-16 North Dakota 21 1969-20 South Dakota 14 1970- 3 North Dakota 36 1971-18 South Dakota 37

Scoring totals-



Men behind the scenes



Duane Acker, faculty representative

SDSU faculty representative to the NCC since 1970, the dean of the College of Agriculture and Biological Sciences has been an SDSU staff member since 1966... earned B.S. and M.S. degrees from Iowa State University and Ph.D. at Oklahoma State University.



Stan Marshall, director of athletics

Graduated from SDSU in 1950 . . . has been SDSU athletic director and head of HPER since July, 1965 . . . served as SDSU football assistant coach from 1957-63 . . . head football coach at Wayne State in 1964 . . . coached high school teams at Groton, Centerville, and Hot Springs . . . also coached at Jamestown College . . . received M.A. degree from Iowa State and Ph.D. from Springfield (Mass.) College.



Harry Forsyth, assistant director of athletics

Another SDSU graduate, class of 1951 . . . served in the U.S. Army from 1951-55 as a pilot . . . earned his M.S. from SDSU in 1956 and a doctorate from Springfield (Mass) College in 1970 . . . former Jackrabbit baseball and basketball letterman who played with Pierre Cowboys in Basin League . . . member of SDSU staff since 1956.



Dave Martin, sports information director

Sports information director since March of 1970 . . . graduated from SDSU in 1966 and then worked for Watertown Public Opinion as a reporter and sports editor . . . returned to SDSU in 1968 to work on master's degree and serve as news editor of News Bureau.



Jim Booher, athletic trainer

Jim has been on the SDSU staff since 1967...a '65 graduate of Nebraska Wesleyan, he received his physical therapy training at the Mayo Clinic in Rochester, Minn... is also the physical therapist at the Brookings Hospital...he is married and the father of three children.

About South Dakota State University

South Dakota State University, founded in 1881 by an act of the Territorial Legislature, is entering its 88th year of continuous service to the state of South Dakota and the region. The first classes started on Sept. 24, 1884.

It is one of 68 land-grant institutions in the nation established under the Morrill Act of 1862. It is the largest facility of higher education in the state with an estimated

fall enrollment of 6,700 students.

The campus continues to grow with two new dormitories and a food service, the rotunda building for arts and science and a new home ec-nursing building all added within the last four years, and a new student union and physical education center are currently nearing completion.

The University itself consists of the colleges of Agriculture and Biological Sciences; Arts and Science; Pharmacy; Nursing; Engineering and Home Economics. In addition,

there are the Graduate School and the Division of General Registration.

Degrees offered include the bachelor and master of arts degrees, bachelor and master of science, master of education and doctor of philosophy.

Ouick facts on the university

LOCATION: Brookings, S. D., population 13,500; 60 miles north of Sioux Falls.

FOUNDED: 1881 as South Dakota State College of Agriculture and Mechanic Arts; in 1964 became South Dakota State University.

ENROLLMENT: Approximately 6,700.

PRESIDENT: Dr. H. M. Briggs.

CONFERENCE: North Central Intercollegiate Athletic Conference (charter member, joining in 1921).

NICKNAME: Jackrabbits.

SCHOOL COLORS: Yellow and Blue.

STADIUM: Coughlin-Alumni, built 1962, capacity 10,500.

Dr. H. M. Briggs, president

Has been president of SDSU since 1959... a native Iowan, he was recipient of the first national scholarship given by packing magnate Thomas E. Wilson . . . earned B.S. degree from Iowa State in 1933 . . . earned his M.S. degree from North Dakota State in 1935 and his Ph.D. from Cornell University . . . an avid sports fan who is well aware of the importance and role of intercollegiate athletics in a university setting . . . he and his wife Lillian are parents of a son, Dinus, and daughter, Janice.





1971 season revisited

South Dakota State 26, St. Thomas 7

St. Paul, Minn., Sept. 11—Defensive end Dean Krogman provided all the offense the Jacks needed in the season opener, scoring 14 points on two field goals, two extra points, and a 55 yard interception return. Mike Doty also scored on a 10 yard run and John Moller hit Jim Decker with a 15 yard scoring pitch. St. Thomas outgained the Jacks 227 to 210 total yards.

Statistics SDS St. Thom First downs 95 Rushing yardage 120 Passing yardage . 84 132 10-20 Passes Punts, 7-36.3 8-37.4 average Fumbles lost Yards penalized S. D. State St. Thomas 43 49 16 0 3 0 0 0-7

Scoring
SIDS—Dean Krogman 35 yd. field gola; ST—Hendel 57 yd. run (Reckinger kick good); SDS—Krogman 37 yd. field gola; SDS—Mike Doty 10 yd. run (pass failed); SDS—Jim Decker 15 yd. pass from John Moller (Krogman kick good); SDS—Krogman 55 yd. interception (Krogman kick good).

Mankato State 10, South Dakota State 0


Brookings, S. D., Sept. 18—Mankato rolled up 259 yards in total offense but the Jackrabbits allowed them only a second quarter field goal and a fourth quarter touchdown. The Jacks offense couldn't get untracked, making just five first downs and picking up 26 yards on the ground.



Scoring
Man.—Healey 23 yd. field goal; McIntire 3 yd. run (Healey kick good).

Northern Iowa 23, South Dakota State 0


Brookings, S. D., Sept. 25—UNI held a slim 7-0 lead at halftime but added 16 points in the final half for a 23-0 win. The Jack offense had another rough day, picking up only 30 yards in total offense. The Panthers dominated the game and added a safety with 39 seconds left in the game.



Scoring
UNI—Larry Skartvedt 51 yd. pass from Al Wichtendahl (Gene Dietrich kick good); Jerry Roling I yd. run (Dietrich kick good); Rôling 2 yd. run (Dietrich kick good); Safety.

Wayne State 27, South Dakota State 8

Brookings, S. D., Oct. 2—The Jackrabbits finally got on the scoreboard after two straight shutouts on a third period pass from John Moller to Mike Doty covering 4 yards and a fourth quarter blocked punt safety by Gordy Lofquist. But Wayne State took a 14-0 lead in the first half and picked off three Jackrabbit passes.



WWSU—Jim Russell 7 yd. pass from Rod Shafer (kick no good); Don Robinon 41 yd./ run (Fitzpatrick from Shafer good); George Breaz 10 yd. run (John Tyner kick good); SDS—Mike Doty 4 yd. pass from John Moller (pass no good); WSU—Walt Espy 52 yd. run (kick no good); SDS—Gordy Lofquist blocked punt, out of end zone, safety.















North Dakota 35, South Dakota State 7

Grand Forks, N. D., Oct. 9—The Jackrabbits scored first on a pass from John Moller to Tom Osterberg, which was set up by a 40 yard halfback pass from Mike Doty to Osterberg. But from then on it was all North Dakota as they led 13-7 at the half. Les Tuma led the Jackrabbit offense with 54 yards in 22 carries. The Sioux attack riddled the Jack secondary for 243 passing yards.


Statistics UND SDS First downs 225 Rushing yardage Passing yardage 10 76 243 Passes Punts, average Fumbles lost Yards penalized 30 52 0 0- 7 S. D. State .. n 15 UND 6

Scoring

SDS—Tom Osterberg 1 yd. pass from John Moller
(Doty kick good); UND—Bellmore 1 yd. run
(Shahbarat kick good); Joppru 17 yd. pass from
Gustafson (kick no good); Shahbarat 36 yd. field
goal; Bellmore 3 yd. run (pass failed); Deutsch 25
yd. pass from Gustafson (kick failed); Joppru 22
yd. pass from Boyer (Shahbarat kick good).

South Dakota 37, South Dakota State 18

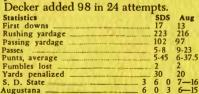
Brookings, S. D., Oct. 16—The USD Coyotes dampened Hobo Day by scoring all but six of its points in the first half. The Jacks scored 18 points in the final quarter. Phil Houser scored on 5-yard and 68-yard pass plays from Fred Richardson, and Les Tuma bulled over from five yards out. The Jackrabbits had more first downs than USD but still trailed on the scoreboard.



USD—Tom Engleman 1 yd. run (Barry Blue kick good); John DeVine blocked punt (Blue kick good); Jom Theobald 1û,yd. run (Blue kick good); Engleman 6 yd. run (Blue kick good); Blue 44 yd. field goal; SDS—Phil Houser 5 yd. pass from Fred Richardson (kick no good); Les Tuma 5 yd. run (pass failed); USD—Bill Elwess 48 yd. pass from Blue (kick blocked); SDS—Houser 68 yd. pass from Richardson (run failed).

South Dakota State 16, Augustana 15


Sioux Falls, S. D., Oct. 23—Tom Osterberg and Fred Richardson teamed up on a 63-yard scoring play with 8:19 left in the game and Dean Krogman's extra point kick gave the Jacks a come from behind 16-15 win. Osterberg took the ball away from a Viking defender and then broke a tackle to reach pay dirt. Augustana came back but a missed field goal from the 27 and an interception by Rollie Vorrath at the Jackrabbit 29 closed the door. Les Tuma picked up 130 yards in 26 carries and Jim



Scoring
SDS—Dean Krogman 42 yd. field goal; Aug.—
Terry Nuttter 20 yd. run (kick no good); SDS—
Tom Osterberg 25 yd. pass from Fred Richardson (kick no good); Aug.—Perry Bronson 32 yd. field goal; Nutter 32 yd. run (extra point no good); SDS—Osterberg 63 yd. pass from Richardson (Krogman kick good).

South Dakota State 20, North Dakota State 13

Brookings, S. D., Oct. 30—The Jacks jumped to a 17-6 halftime lead and held on to upset the nationally ranked Bison. It was the first win over the Bison in eight years. Dean Krogman kicked two field goals and Fred Richardson hit Les Tuma with a four yard pass and ran one yard for another score. Greg Turner intercepted a Bison pass to preserve the win late in the game.



SDS—Dean Krogman 35 yd, field goal; Les Tuma 4 yd, pass from Fred Richardson (Krogman kick good); NDS—Henry 1 yd. run (kick no good); SDS—Richardson 1 yd. run (Krogman kick good); NDS—Nowak 20 yd. run wtih blocked punt (Barnes kick good); Krogman 32 yd. field goal.



Morningside 21, South Dakota State 12

Sioux City, Iowa, Nov. 6—The Jacks took the lead on two Dean Krogman field goals in the first half without a first down, but the Chiefs rallied with 21 points in the third period to take the victory. Fred Richardson connected with Phil Houser on an eight yard scoring strike for the only Jackrabbit touchdown. The Chief secondary swiped five Jackrabbit passes in the game.



Swiped hie jackiabbit passes	*** **	ic gain
Statistics	SDS	Mor.
First downs	3	16
Rushing yardage	51	214
Passing yardage	30	32
Passes	3-12	5-14
Punts, average	4-22	4-7
Fumbles lost	1	2
Yards penalized	27	25
S. D. State6	0 0	6-12
Morningside 0	0 21	0-21

SDS--Dean Krogman 32 yd, field goal; Krogman 32 yd, field goal; Krogman 32 yd, field goal; Krogman 41 yd, field goal; Mor -Jim Harmsen 3 yd, run (Dan McClannahan kick good); Bill Mathers 47 yd, interception (McClannahan kick good); Mark Brosamle 1 yd, run (McClannahan kick good); SDS-Phil Houser 8 yd, pass from Fred Richardson (pass no good).

Eastern Michigan 35, South Dakota State 2

Ypsilanti, Mich., Nov. 13—The nationally-ranked Hurons kept an unbeaten record intact and allowed the Jacks only a third quarter safety when Randy Roth blocked a punt in the endzone. Both Fred Richardson and John Moller had good days passing, each connecting on 8 of 15 attempts, but neither could mount a scoring drive.



drive.		
Statistics	SDS	EMU
First downs	12	15
Rushing yardage	79	265
Passing yardage	112	72
Passes	16-30	3-10
Punts, average	11-37	6-37
Fumbles lost	0	1
Yards penalized	67	10
S. D. State0	0 2	0— 2
Fastern Michigan 0	14 14	7-35

Scoring
EMU—Dick Smith 45 yd. pass from Booth (Nunn kick good); Tim Durbin 24 yd. pass from Booth (Nunn kick good); SDS—Team safety, Randy Roth blocked punt recovered by Logan in endzone; EMU—Tim Pacrall 26 yd. run (Nunn kick good); Jackson Nunn 56 yd. run (Nunn kick good); Nunn 21 yd. run (Nunn kick good);



1971 SDSU individual statistics

Total Offense								
			-		ds.	Yds.	Net	Play
			Plays		ush	Pass	Gain	Ave.
John Moller				n -	-69	246	177	1.7
Fred Richardson				200	-8	431	423	2.6
Les Tuma					632	0	632	3.4
Mike Doty					129	39	168	3.1
Jim Decker				100	328	0	328	2.7
Kevin Kennedy					39	0	39 0	3.6 0.0
Dave Kaufman Phil Houser					6	0	6	1.5
Tom Osterberg.					-2	ő	_2	
Dean Krogman			-		-4	ő	$-2 \\ -4$	
Dean Rioginan			641		045	716	1767	2.7
Rushing			0-1	-	, 10	110	1.0.	
Rosining	Carries	Gaine		Lost		Net	Ave.	TDs
Les Tuma		649	a	17		632	3.4	1108
Jim Decker		346		18		328	2.7	-0
Mike Doty		135		6		129	2.6	i
John Moller		82		151		-69	2.0	0
Fred Richardson		124		132		-8		ĭ
Kevin Kennedy		39		0		39	3.6	ō
Dave Kaufman		1		i		0		0
Phil Houser		6		0		6	1.5	0
Tom Osterberg		13		15		-2	Mark S	0
Dean Krogman	1	0		4		-4	19119	0
	451	1395		350	1	045	2.3	3
Passing								
		Att.	Comp.	. Ha	d Int.	Net	TDS	CV
John Moller		75	34		5	246	3	0
Fred Richardson			42]	3	431	6	0
Mike Doty Dave Kaufman ,		4	1		1	39	0	0
Dave Kaufman ,			0		0	0	0	0
		190	77]	.9	716	9	0
Kickoff Retuns								
					No.	Yds.		TD
Phil Houser						338	21.1	0
Mike Doty						29	14.5	0
Mike Kolling						154	19.3	0
Tom Osterberg						244	19.0	0
Jim Decker						69 14	23.0 14.0	0
Les Tuma					1 43	848	19.8	0
A CONTRACTOR OF THE PARTY					40	040	15.0	U
Scoring				TI)-	Vi-le-	EC	C	Total
Deer Vrogeren				TDs	Kicks 5-7	FG 7-10	S 0	32
Dean Krogman Mike Doty					1-1	0	ő	13
Phil Houser					0	ŏ	ő	18
Jim Decker					ő	ő	ő	6
Les Tuma					ő	ő	ő	12
Tom Osterberg					ŏ	0	0	18
Fred Richardson				T	0	0	0	6
Team				0	0	0	2	4
				13	6-8	7-10	2	109

Pass Receiving			Punt Returns		
No	Yds.	TDs	No.	Yds. Ave.	TDs,
Dave Peters 12	2 101	0	Phil Houser 8	80 10.0	0 '
Les Tuma 13	61	1	Mike Kolling 6	36 6.0	0
im Decker 11		1	Gordy Lofquist 1	20 20.0	0
Houser 14	164	3	Brian Thoreson 1	2 2.0	0
Doty 4	1 37	1	Charlie Clarksean 1	-2	0
Darrel Hahn		0	15	l36 9.1	0
Woody Bunch		0			
Rob Renner		0	Interception Returns		
Tom Osterberg 11		3	N		TDs
Bob Ellwanger		0		2 4	0
77	716	9		1 55	1
				2 0	0
				1 11	0
Punting			0	$egin{array}{cccc} 2 & 24 \ 1 & 0 \end{array}$	0
No.	Yds.	Ann			0
Mike Doty 83	2954	Ave. 35.6		$egin{array}{ccc} 1 & 2 \\ 1 & 33 \end{array}$	0
Team 3	0	0.0		1 0	0
86	2954	34.4			1
	2004	04.4		2 123	
MORE MANAGEMENT AND A TEST					
10	71 CI	DCII	toom statistics		
2 mg 19	/ I 3I	030	team statistics		
First downs			Kickoff returns		
First downs	CDCI	T 0	Kickon reforms	OFFICE	
		U Opp.	Number returned	SDSU	Opp.
D 1.	100	0 140	Number returned Yards returned		30
Rushing	911.B				504
	SDSU	Opp.	Average per return	19.6	16.8
Times rushed		523	Total offense		
Yards gained		2301	Total official	SDSU	Onn
Yards lost	350	319	Plays (run, pass)		Opp. 699
NET GAIN		1982	NET GAIN		3019
Gain per try		3.8	Average per play		4.3
Average per game	104.5	198.2	Trotago por pray		2.0
Descine			Interceptions returne	ed	
Passing	ODO!			SDSU	Opp.
	SDSU	Opp.	Number interceptions	12	19
Attempted		185	Yards returned		152
Completed		70	Average per return	10.7	8.0
Had intercepted		12	Longest return	55	56
NET GAINGain per attempt		1037 5.6			
Average per completion		14.8	Fumbles		
Average per completion	. 0.0	14.0	1014 h 1014 122 123 123 123 123 123 123 123 123 123	SDSU	Opp.
Penalties			Times fumbled	The second secon	28
Citation	SDSU	Onn	Fumbles lost	10	16
Number times penalized	. 54	57			
Yards penalized	504	470	Scoring	CONTRACTOR OF THE PARTY OF THE	20100
		1.0		SDSU -	Opp.
Punting			Touchdowns	13	31
	SDSU	Opp.	by rushing	3	19
Number of punts	86	58	by passing	9	9
Yards punted		1879	by intercepted return		1 2
Average per punt		32.4	by punt return	0	0
			by kickoff return Conversions		21-31
Punt returns					21-31
	SDSU	Opp.	by kickingby running		0-0
Number returned		28	by passing	0-2	0-2
Yards returned		387	Field goals	. 7	4
Average per return		13.8	Safeties		i
6 I	0.2				

1972 cross country outlook

"We'll probably have the most depth we've ever had." says SDSU cross country coach Jay Dirksen. "We should have about ten people who have a chance of making our top seven." The Jackrabbits have six lettermen returning to this year's squad, losing only Greg Halling thrograduation.

Pacing the Jacks this year will be sophomore Garry Bentley, seniors Scott Underwood, Jim

Egeberg and Don Solsvig, and sophomores Jim Trego and Steve Palm.

Added to the squad this year will be top Minnesota High School runner Tom Pearson of Minneapolis, and state class B two-mile champ Cyle Wold of Veblen and freshmen prospects

Loren Cooper of Canistota and Steve Moe of Mitchell.

The Jackrabbits will be battling defending NCC champion North Dakota State for the conference title and Dirksen also looks for UNI and Mankato to field top NCC teams. "The top two or three teams from our conference should also place high in the national championships," Dirksen predicts.

1972 cross country squad

	177 E Closs Coulling 34	uau
Garry Bentley	sophomore	Hobart, Australia
Loren Cooper	freshman	Canistota
	seniorsenior	
	ophomore	
Tim Holtquist	sophomore	Milbank
	junior	
Gene Kingslien	senior	Watertown
Steve Moe	freshman	Mitchell
	sophomore	
Tom Pearson	reshman	Minneapolis, Minn.
Don Solsvig	senior	Minneapolis, Minn.
Terry Stewart	sophomore	Huron
Im Trego	sophomore	Winner
Scott Underwood	senior	Minneapolis, Minn.
	reshman	

1972 cross country schedule

Sept. 9-USD Invitational	Vermillion
Sept. 16-Iowa State Invitational	
Sept. 23-SDSU Invitational	Brookin
Sept. 30-Triangular-NDSU, Iowa State, SDSU	Brookings
Oct. 7-Octoberfest Invitational	Kenosha, Wis.
Oct. 14-Black Hills State College Invitational	Spearfish
Oct. 17-USD Dual	
Oct. 21-St. Cloud Invitational	St. Cloud, Minn.
Oct. 28-S. D. USTFF Cross Country Championships	Brookings
Nov. 4-NCC Cross Country Championships	Mankato, Minn.
Nov. 11-NCAA-College Division Championships	Wheaton, Ill.



Garry Bentley



Scott Underwood



Don Solsvig



Jim Egeberg

Jackrabbit Athletic Staff

South Dakota State University: Area Code 605-688-5625

Athletic Director Stan Marshall Office Phone: 688-5625

Ass't Athletic Director Harry Forsyth 688-5422

Faculty Representative Duane Acker 688-5131

Football Coach John Gregory 688-5525

Ass't Football Coach Dennis Moller 688-5525

Ass't Football Coach Connie Hellerich 688-5525

Ass't Football Coach
Don Hendricks
688-5525

Ass't Football Coach Jim Woods 688-5525

Ass't Football, Basketball Coach John Eidsness 688-5626

Basketball Coach Jim Marking 688-5626 Gymnastic Coach Coordinator of Health Education Pete Torino 688-5721

Swimming Coach
Dennis Moller
688-5525

Wrestling Coach
Coordinator of Intramurals and
Recreation
Warren Williamson
688-4724

Baseball Coach Erv Huether 688-5027

Golf Coach
Paul Brynteson
688-4326

Tennis Coach Coordinator, Graduate Program Glenn Robinson 688-4924

Track, Cross Country Coach Jay Dirksen 688-5526

Trainer
Jim Booher
688-5824

SDSU football brochures are printed annually by the SDSU Printing Laboratory. This issue compiled and edited by Dave Martin, sports information director, and Don Dorman, sports assistant. Layout and art by Larry Westall, publications artist, and Dave Boe, art assistant. Photographs are by Ron Ladegaard and Dick Sowell of the SDSU Audio-Visual Center.

north
central
conterence
FANILY

ECHTERAIT

